Grantee: State of South Dakota

Grant: B-08-DN-46-0001

January 1, 2013 thru March 31, 2013 Performance Report



### Grant Number:

B-08-DN-46-0001

Grantee Name: State of South Dakota

Grant Amount: \$19,600,000.00

**Estimated PI/RL Funds:** \$1,569,886.17

**Total Budget:** \$21,169,886.17

# **Disasters:**

### **Declaration Number**

No Disasters Found

### **Narratives**

### Areas of Greatest Need:

#### Neighborhood Stabilization Program (NSP)

South Dakota contains two entitlement communities for the CDBG program. Neither the community of Sioux Falls nor Rapid City, are eligible to receive an allocation of Neighborhood Stabilization Program (NSP) funds directly from the U.S. Department of Housing and Urban Development (HUD). The State of South Dakota is entitled to an allocation amount of \$19.6 million.

**Obligation Date:** 

**Contract End Date:** 

03/11/2013

Active

Grant Status:

The NSP funds, administered by the South Dakota Housing Development Authority (SDHDA), will be targeted to areas of greatest demonstrated need. The areas of greatest need will be determined by giving priority emphasis and consideration to those areas of the state that have the greatest percentage and number of home foreclosures, highest number and percentage of homes financed by a subprime mortgage related loan, and areas identified as likely to face a significant rise in the rate of home foreclosures.

While the number of foreclosures and sub-prime mortgages in South Dakota are substantially less than other areas around the country, there are a number of foreclosures and sub-prime mortgages that do exist with the highest concentration in the Sioux Falls Metropolitan Statistical Area (MSA) and Rapid City HUD Metro FMR Area (HMFA).

Foreclosures-The primary factor in determining a targeted area of demonstrated need is the number and percentage of foreclosures. As documented in the foreclosure information located on the NSP website, Minnehaha, Pennington, and Meade counties have the highest estimated number of foreclosures. Every county in South Dakota has at least one foreclosure with the exception of Jones County. As of November 3, 2008, there were 19 HUD foreclosed homes in South Dakota of which nine are located in the community of Sioux Falls, two in the community of Clark and the remaining units in eight additional communities. There were no FDIC or US Army Corps of Engineers properties for sale. REOTrans.com, which is a national foreclosure listing for banks and institutions, indicated an additional 22 foreclosed homes for sale with eight homes in Sioux Falls, three in Rapid City, two in both communities of Piedmont and Black Hawk and the remaining seven homes located in seven different communities.

Following are the counties with greatest number of estimated foreclosures per HUD data.

Counties with more than 500 foreclosures:

Minnehaha Pennington

Counties with more than 100 foreclosures:

Codington Lincoln Meade Counties with more than 50 foreclosures:

Brookings Beadle Brown

Butte Clav Davison Turner In evaluating the foreclosure rate, the counties of Shannon, Buffalo, Dewey, and Ziebach have thei

### Areas of Greatest Need:

Following are the counties with the greatest estimated foreclosure rate per HUD data.

Counties with 10 percent or greater: Ziebach

Buffalo Dewey Shannon Counties with 5 percent or greater:

Harding Jackson Todd Corson Faulk Sanborn

Subprime Mortgages-The number and percentage of subprime mortgages is a component in the consideration of targeting areas of demonstrated need. An analysis of sub-prime mortgages is necessary to provide possible indicators of future foreclosure activity, however, sub-prime mortgages alone do not demonstrate areas of greatest need. Areas of high sub-prime mortgages will continually be monitored for potential changes; increases in foreclosures will potentially require an amendment to The Plan.

Information gathered from a private source provides an indication that there are over 4,500 subprime mortgages in the state of South Dakota and at least one subprime mortgage in every county with exception of Buffalo, Jones, Mellette, Sully, Todd and Ziebach counties. The

# Award Date:

**Review by HUD:** Reviewed and Approved

**QPR Contact:** Peggy Severson

Union



greatest number of subprime mortgages is located in Minnehaha, Pennington and Lincoln counties. Sioux Falls is located within both Minnehaha and Lincoln counties with Rapid City being located in Pennington. While there are subprime mortgages located in nearly every county in South Dakota, over 50 percent of the subprime mortgages are in the three counties listed previously. Per the raw data utilized for the calculation of the Neighborhood Stabilization Program Allocation, South Dakota has an estimated 7,582 subprime mortgages; however, this information is not broken down by counties or zip codes. Based on the private information gathered, one could estimate that the percentages would remain the same and the top three counties would have nearly 70 percent more subprime mortgages than originally anticipated.

Of the 4,500 subprime mortgages, it is estimated that 16.35 percent of the loans are seriously delinquent. South Dakota ranks in the bottom two or three states for number of subprime mortgages, the outstanding loan amount and subprime per capita, however, it jumps up in the ranking when reviewing the percentage of the loans that are seriously delinquent. The 16.35 percent ranks South Dakota 35th, indicating that even if the number of subprime mortgages are lower than other states, there is a greater chance of foreclosure of these homes. Following are counties with the highest sub-prime mortgages per the private data source.

Counties with more than 500 subprime mortgages:

Lincoln Minnehaha Pennington

Counties with more than 100 subriemrgae:/&maptp>p&mgBoknsns;ns;nsp&mapbp&mnp&mbp&mns;Bonns;ns;nbp&a;pbp&ma;sppapa;

#### Areas of Greatest Need:

sp; Codington Davison Lawrence Meade Union In addition, based on the same information, the State of South Dakota has a 3.3 percent rate of subprime to estimated number of mortgages. Listed below are counties experiencing a subprime rate higher than 4 percent.

Beadle Bennett Charles Mix Clav Corson Davison Douglas Fall River Harding Hyde Jerauld Kingsbury Marshall McCook Moody Sanborn Shannon Spink Stanley Tripp Turner Future Risk-HUD has provided an Estimated Foreclosure and Abandonment Risk Score table providing information of areas of greatest need based on Census Block Groups. The scores are based on four different sources that are used to predict whether or not a neighborhood has a high or low risk for foreclosed and abandoned homes. The scores range from zero to ten, with tensuggesting a very high risk. Applicants are encouraged to utilize this data to begin reviewing the specified areas and further evaluate other data such as county records on foreclosures filings or tax foreclosures to define an area of need and appropriate activity. HUD&rsquos risk score table can be found at http://www.huduser.org/datasets/nsp\_target.html. Based on this information, the following counties currently indicate a Risk Score of seven or greater:

BeadleClarkHandLawrenceMeadeMinnehahaMoodyPenningtonPotter

#### Areas of Greatest Need:

; Roberts Spink Yankton

### Distribution and and Uses of Funds:

NSP funds have been targeted to areas of greatest demonstrated need. These areas have the greatest percentage and number of home foreclosures, highest number and percentage of homes financed by a subprime mortgage related loan, and those areas identified as likely to face a significant rise in home foreclosure rates. While the number of foreclosures and sub-prime mortgages in South Dakota are substantially less than other areas around the country, there are a number of foreclosures and sub-prime mortgage in the state, with the highest concentration in the Sioux Falls and Rapid City MSAs.

Funds were originally targeted to specific counties and Indian Reservations. The NSP Plan has been amended to authorize the use of NSP funds statewide.

### **Definitions and Descriptions:**

#### Definitions:

Blighted Structure-South Dakota law does not have a definition of &ldquoBlighted Structure.&rdquo Blighted Structures will be defined as physical structures exhibiting signs of deterioration or is potentially hazardous to persons or surrounding property, including but not limited to: (a) a structure that is in danger of partial or complete collapse; (b) a structure with any exterior parts that are loose or in danger of falling; or (c) a structure with any parts, such as floors, porches, railings, stairs, ramps, balconies or roofs, that are accessible and that have either collapsed, are in danger of collapsing or are unable to support the weight of normally imposed loads.

Vacant Property-South Dakota does not have a definition of &ldquoVacant Property&rdquo in the state law. Vacant Property can refer to either a building or land that for a minimum of 90 days has been:

- 1. unoccupied and unsecured (not prohibiting entry);
- 2. unoccupied and secured by other than normal means;
- 3. unoccupied and a dangerous structure;
- 4. unoccupied and condemned;
- 5. unoccupied and has city code violations; or
- 6. condemned and illegally occupied.

Vacant Property does not mean any building being constructed pursuant to a valid permit issued pursuant to the city building code and residential code for one- and two-family dwellings.

Raw land would not be defined as Vacant Property. Vacant Property could include buildings or land which was previously developed via infrastructure improvements such as roads, water, sewer, power lines, etc. However, land that has been farmland, open space, wilderness, etc. would not be defined as Vacant Property.

Abandoned-Per Federal Register Vol. 73, No. 194 dated October 6, 2008, Abandoned will be defined as follows: A home is Abandoned when mortgage or tax foreclosure proceedings have been initiated for that property, no mortgage or tax payments have been made by the property owner for at least 90 days, AND the property has been Vacant for at least 90 days.

Foreclosed-Per Federal Register Vol. 73, No. 194 dated October 6, 2008, Foreclosed will be defined as follows: A property &ldquohas been foreclosed upon&rdquo at the point that, under state or local law, the mortgage or tax foreclosure is complete. HUD generally will not consider



a foreclosure to be complete until after the title for the property has been transferred from the former homeowner under some type of foreclosure proceeding or transfer in lieu of foreclosure, in accordance with state or local law.

Affordable Rents-Affordable Rents will be defined as a tenant paying no more than 30 percent of their annual income for gross housing costs, including utility costs, with adjustments for smaller and larger families.

Land Bank-Per Federal Register Vol. 74, No. 117 dated June 19, 2009, A land bank is a governmental or nongovernmental nonprofit entity established, at least in part, to assemble, temporarily manage, and dispose of vacant land for the purpose of sta

### **Definitions and Descriptions:**

been foreclosed upon and maintain, assemble, facilitate redevelopment of, market, and dispose of the land-banked properties. If the land bank is a governmental entity, it may also maintain foreclosed property that it does not own, provided it charges the owner of the property the full cost of the service or places a lien on the property for the full cost of the service. Continued Affordability:

Depending on the type of activity and funding level, the affordability periods will vary. Affordability periods as outlined under the HOME Program 24 Code of Federal Regulations (CFR) 92.252(a), (c), (e), and (f) and 24 CFR 92.254, will be utilized for NSP funding. Applicants will indicate within their application, the number of units and the respective AMI levels to be served with the NSP funds. SDHDA will require the NSP assisted units to remain restricted to the respective AMI levels for the entire affordability period per the restrictive covenant document. Restrictive covenants will be filed on the real estate per the terms indicated below: 20 years of affordability

New Construction of Rental Housing

Single Family New Construction,

Rental Housing (rehabilitation or acquisition), Homeownership Assistance or Demolition of

**Blighted Structures** 

5 years of affordability NSP Funding per unit - under \$15,000 \$15,000 &ndash 40,000 10 years of affordability Over \$40,000 15 years of affordability

Housing Rehab Standards:

Housing that is rehabilitated with NSP funding must meet all applicable local codes, rehabilitation standards, ordinances, and zoning ordinates at the time of project completion. All housing assisted with NSP funds must meet, at a minimum, the Housing Quality Standards in 24 CFR Part 982.401. If rehabilitation standards in effect in the locality of the project are less restrictive, or there are no rehabilitation standards then at a minimum, one of the three model codes Uniform Building Code (ICBO), National Building Code (BOCA), Standard Building Code (SBCCI); or the Council of American Building Officials (CABO) one or two family code; or the Minimum Property Standards (MPS) in 24 CFR Part 200.925 or 200.926 will apply.

Applicants are encouraged, to the greatest extent possible, to strategically incorporate moderngreen building and energy efficiency improvements to provide the strategical st delong-termaffordabilityandincreasesustainabilityandattractivenessofhousingand

### **Definitions and Descriptions:**

neighborhoods.

### Low Income Targeting:

It is estimated that \$7,644,000 (39 percent) may be allocated for housing serving individuals and families whose income does not exceed 50 percent of the area median income (AMI). Discussions are underway with nonprofit agencies and service providers to redevelop Vacant Property for permanent housing for tenant populations serving special needs and homeless. It is anticipated that approximately \$5,000,000 will be used to purchase and renovate, redevelop, or newly construct housing under 24 CFR 570.201(e) to serve this targeted population. Discussions with potential applicants indicates that majority of these funds will be requested for Sioux Falls, Rapid City and Indian reservations.

To the greatest extent possible, nonprofit agencies will be encouraged to create financing mechanisms necessary to allow households of 50 percent AMI to purchase single family homes that were previously Abandoned or Foreclosed. NSP funds will also be eligible for the acquisition and rehabilitation of Abandoned or Foreclosed homes for rental units.

### Acquisition and Relocation:

NSP funds are anticipated to serve households of 50 percent or less, 80 percent or less, and 120 percent or less of AMI in each of the different eligible activities.

An estimated \$1,000,000 is anticipated to be used to demolish Blighted Structures, resulting in approximately 100 units across the state of South Dakota. A small number of dwelling units may be converted to rental housing with emphasis on special needs housing. However the Vacant Property may also be Blighted Structures and the cost of rehabilitation would be too costly.

In order to meet NSP program requirements, census tracts and block groups will be utilized to ensure at least 51 percent of the residents within the census tract or block group have incomes at or below 120 percent AMI, or the corresponding targeted AMI level.

Homeownership assistance and acquisition and rehabilitation of Abandoned or Foreclosed homes for resale or rental are anticipated to serve more households of 120 percent AMI. Under the eligible use of purchase and rehabilitate residential properties that have been Abandoned or Foreclosed and redevelopment of demolished or Vacant Property, it is anticipated that a majority of the funds will be utilized to serve households that do not exceed 50 percent AMI. There is strong public interest in providing housing opportunities for special needs or homeless populations, creating an estimated 65 units of permanent housing for households at or below 50 percent AMI, 43 units for 80 percent AMI and 35 units for 120 percent AMI. Since 50 percent of the current foreclosures are located in Sioux Falls and Rapid City, it is estimated that 50 percent of the NSP funds for this activity will be utilized in these two communities.

For the total activities it is anticipated that 85 units and \$7,644,000 million of the funding will be utilized for households of 50 percent AMI or less. An additional 73 housing units and \$5,761,000 million of NSP funds will be for households of 80 percent AMI or less. The remaining \$4,235,000 million will be targeted for households of 120 percent of AMI or less.



Capacity of nonprofit agencies, developers and changes within community needs will dictate the need to further evaluate the estimated funding and AMI levels for the specified activities.

### **Public Comment:**

SDHDA posted the second Amended NSP Plan on its website on February 10, 2010. The 15 day public comment period began on the 10th and ended at 5:00 p.m. CT on February 24, 2010. Notice of the public comment period appeared in the daily newspapers and a statewide press release was sent to TV, print, and radio media.

SDHDA received no written comments for the February 2010 comment period.

SDHDA posted the first Amended NSP Plan on its website on August 19, 2009. The 15 day public comment period began on the 19th and ended at 5:00 p.m. CT on September 2, 2009. Notice of the public comment period appeared in the daily newspapers and a statewide press release was sent to TV, print, and radio media.

Written comments for the August and September 2009 comment period are as follows:

Two written comments were received in regards to not permitting NSP funds to be used for acquisition unless properties were foreclosed or abandoned. SDHDA received confirmation from HUD that NSP funds can only be used for acquisition when properties are foreclosed or abandoned. No changes were made to The Plan regarding these comments.

SDHDA posted the NSP Plan on its website November 10, 2008. The 15 day public comment period began on the 10th and ended at 5:00 p.m. CT on November 25, 2008. Notice of the public comment period appeared in the daily newspapers and a statewide press release was sent to TV, print, and radio media. Interested parties were also given the opportunity to discuss with SDHDA staff and comment on the NSP plan at the SDHDA annual conference held on November 18 and 19, 2008.

Written comments received for the November comment period are as follows:

One written comment indicated their appreciation for allowing NSP funds to be utilized to demolish blighted structures. No change to the NSP Plan was made.

A written comment requested incorporating in The Plan that &ldquoblighted&rdquo could be defined by a local TIF or BID ordinance. Per the Federal Register Vol. 73, No. 194, dated October 6, 2008, the NSP plan is to define a blighted structure. The Federal Register did not request definition of a blighted area. Area Median Income requirements will be utilized in determining that the proposed activities will meet the National Objective of serving households of 120 percent AMI or less.

Another written comment requested that The Plan incorporate a provision that the Governor&rsquos House could be utilized as &Idquoinfill&rdquo to redevelop demolished or vacant properties. This comment has been incorporated.

One comment was received asking that the demolition of structures such as former schools, churches or commercial building or other such facilities, for the redevelopment as housing, be defined as an authorized use under this Plan. Further clarification was made in The Plan to indicate these structures would be eligible for demolition, only if they are considered Blighted Structures.

A written comment suggested making the application process as simplified as possible. SDHDA will take this comment into consideration when drafting the application form. If other funding sourcese utilized in conjunction with NSP funds, applicants will need to follow timing and requirements of the most restrictive program. No change was made to The Plan for this comment.

### **Public Comment:**

Two written comments were received indicating that \$1 million dollars targeted to demolition activity may be insufficient. The \$1 million was a calculated estimate that may be modified if necessary. HUD will not require one-for-one replacement of low- and moderate-income dwellings units that are demolished or converted for activities assisted with NSP, however, the NSP funds are to be focused on neighborhood stabilization. While demolition is an eligible activity NSP funds should be focused on providing housing opportunities for eligible households. No change was made to The Plan; however, SDHDA will monitor the dollar amount requested per activity to determine modifications at a future date, if necessary.

A written comment requested further clarification of the allocation process. Additional information was provided in The Plan to further explain this process.

A couple of written comments were in regards to the application process &ndash one concerning a point system and the second in relation to environmental reviews. No point system will be utilized with this funding source. HUD environmental reviews will be completed for each activity and the level of review will be dependent on the type of activity being requested. Additional clarification regarding the application process was incorporated into the NSP Plan. In addition, careful consideration will be given while drafting the NSP application form to ensure it will provide guidance to the applicant and outline the information needed to fulfill HUD requirements.

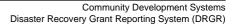
One commentator requested SDHDA to consider formulating a community score for each county. HUD has created an Estimated Foreclose and Abandonment Risk Score based on census tracts, which is similar to this proposal. This information can be found on the HUD website at http://www.huduser.org/datasets/nsp\_target.html. In addition it is anticipated that South Dakota&rsquos information may continue to change, affecting the areas determined to have the greatest need. Based on this information, no change was made to The Plan. SDHDA would like to utilize the information currently available and remain flexible to entertain applications as demonstrated need may change.

Another written comment requested SDHDA to hold meetings with potential applicants regarding the final NSP Plan. Upon approval of the NSP Plan by HUD, SDHDA will host future meetings to further discuss NSP funding and eligible activities. No changes were made to The Plan regarding this comment.

One written comment asked if SHDA would consider all eligible activities. There are five eligible activities as outlined in HERA Section 2301 (c) (3). SDHDA will not entertain land banking as an eligible activity, so no change was made to The Plan for this comment. All other activities are outlined within The Plan.

In addition this comment further stated that The Plan should notify applicants that all eligible activities are subject to change and interpretation based on HUD&rsquos approval of The Plan and/orchanges being issued regarding the NSP Notice. This notice was incorporated into The Plan to ensure applicants are aware of these potential changes.

A written and verbal comment received was in regards to the 10 percent administration funds. The comments requestedSDHDA





### **Public Comment:**

&rsquos consideration to allow a portion of the administration funds to be utilized by the recipient in carrying out their proposed activity. SDHDA will utilize the administration funds to cover costs associated with NSP. If SDHDA contracts with another entity to assist in administering NSP, administration funds will be utilized to pay for their services. In addition SDHDA could utilize a portion of the administration funds to fund eligible activities. Applicants will outline in their application budgets, the cost associated with administering their program or developing their project. Applicants will be compensated according to a reasonable budget as outline in their application. Additional clarification regarding the 10 percent administration funds was incorporated into The Plan for this comment. One written comment requested clarification of &ldguovacant&rdguo. Clarification was made in The Plan to state Vacant Property can refer to

One written comment requested clarification of &ldquovacant&rdquo. Clarification was made in The Plan to state Vacant Property can refer to a building or land.

Another written comment was in regards to demolish Blighted Structures and whether NSP funds could be utilized to acquire the property. Further clarification was provided in The Plan as follows &ldquoNSP funds can only be used for the cost of clearing the Blighted Structure. No NSP funds can be requested for purchase of the Blighted Structure unless the project also qualifies under acquisition of an Abandoned or Foreclosed property&rdquo.

A comment requested clarification on whether NSP funds could be utilized to acquire the demolished or vacant structure. NSP funds can be used to acquire demolished or Vacant Property. Further clarification was made in The Plan.

The final written comment was in regards to affordability restrictions. References to the affordability restrictions were modified in The Plan to accurately reflect the proper page.

Overall	This Report Period	To Date
Total Projected Budget from All Sources	N/A	\$40,744,704.84
Total Budget	\$30,951.87	\$21,169,886.17
Total Obligated	\$30,952.38	\$21,171,686.17
Total Funds Drawdown	\$870,092.74	\$19,971,390.40
Program Funds Drawdown	\$846,213.22	\$18,408,575.27
Program Income Drawdown	\$23,879.52	\$1,562,815.13
Program Income Received	\$30,950.56	\$1,569,886.17
Total Funds Expended	\$870,092.74	\$19,971,390.40
Match Contributed	\$0.00	\$25,422.41

# **Progress Toward Required Numeric Targets**

Requirement	Required	To Date
Overall Benefit Percentage (Projected)		0.00%
Overall Benefit Percentage (Actual)		0.00%
Minimum Non-Federal Match	\$0.00	\$25,422.41
Limit on Public Services	\$2,940,000.00	\$0.00
Limit on Admin/Planning	\$1,960,000.00	\$597,085.53
Limit on State Admin	\$0.00	\$597,085.53

# **Progress Toward Activity Type Targets**

# **Progress Toward National Objective Targets**

National Objective	Target	Actual
NSP Only - LH - 25% Set-Aside	\$4,900,000.00	\$8,425,683.06

# **Overall Progress Narrative:**



Activity No. 1008-04-2, 1031-00-2 and 1032-00-4-L are now completed and occupied by income eligible households. Rehabilitation is completed for Activity No. 1030-00-2-L. Activity Status will be completed when occupied by all eligible beneficiaries.

Activity No. 1013-02-4 is pending sale closing, 1014-00-4 is pending sale closing, 1021-02-4 is pending potential homebuyer income eligibility determination, 1021-03-4 is pending potential homebuyer income eligibility determination, 1021-03-4 is pending potential homebuyer income eligibility determination, 1021-03-4 is pending potential homebuyer, 1021-05-4 should begin construction second quarter 2013, 1021-07-4 is pending lender approval of potential homebuyer, 1021-08-4 should begin construction second quarter 2013, 1033-01-4 is being actively marketed for sale, 1033-03-4 is expected to be sold/completed third quarter 2013, 1035-00-4 has sale pending at 1 site, 1038-00-2 has not closed pending receipt of all NSP required documents, 1039-00-2 is still underway and may include additional rehab. Activity No. 1040-00-4, 1040-00-4-L, 1041-00-4 and 1041-00-4-L are well underway. Activity No. 1004-02-3 may change from a homeownership activity to a rental due to an extended period of time without selling the property.

Activity No. 1009-00-3 is underway.

# **Project Summary**

Project #, Project Title	This Report Period	To Date	
	Program Funds Drawdown	Project Funds Budgeted	Program Funds Drawdown
1, Homeownership Assistance	\$0.00	\$63,853.02	\$63,853.02
2, Acquisition	\$85,226.17	\$5,143,403.86	\$4,447,295.11
3, Clearance and Demolition	\$0.00	\$241,054.00	\$115,960.00
4, Redevelopment/Reconstruction	\$699,146.39	\$14,364,053.42	\$12,622,105.58
5, Administration	\$61,840.66	\$771,366.32	\$573,206.01
6, Land Banking	\$0.00	\$586,155.55	\$586,155.55



# Activities

Grantee Activity Number:	1000
Activity Title:	Administration
Activitiy Category:	Activity Status:
Administration	Under Way
Project Number:	Project Title:
5	Administration
Projected Start Date:	Projected End Date:
05/01/2009	03/05/2013
Benefit Type:	Completed Activity Actual End Date:
()	
National Objective:	Responsible Organization:
N/A	South Dakota Housing Development Authority
Overall	Jan 1 thru Mar 31, 2013 To Date
Total Projected Budget from All Sources	N/A \$661,264.39
Total Budget	\$32,951.87 \$661,264.39
Total Obligated	\$32,951.87 \$771,366.32
Total Funds Drawdown	\$85,720.18 \$597,085.53
Program Funds Drawdown	\$61,840.66 \$573,206.01
Program Income Drawdown	\$23,879.52 \$23,879.52
Program Income Received	\$0.86 \$45.64
Total Funds Expended	\$85,720.18 \$597,085.53
South Dakota Housing Development Au	thority1 \$85,720.18 \$597,085.53
Match Contributed	\$0.00 \$0.00

### **Activity Description:**

Administration of the Neighborhood Stabilization Program (NSP) in South Dakota. The grantee will use the designated program funds and 10% of all program income for this activity.

### **Location Description:**

NSP funds have been targeted to areas of greatest demonstrated need. These areas have the greatest percentage and number of home foreclosures, highest number and percentage of homes financed by a subprime mortgage related loan, and those areas identified as likely to face a significant rise in home foreclosure rates. While the number of foreclosures and sub-prime mortgages in South Dakota are substantially less than other areas around the country, there are a number of foreclosures and sub-prime mortgage in the state, with the highest concentration in the Sioux Falls and Rapid City MSAs. Funds were originally targeted to specific counties and Indian Reservations. The NSP Plan has been amended to authorize the use of NSP funds statewide.

### **Activity Progress Narrative:**





### **Accomplishments Performance Measures**

No Accomplishments Performance Measures found.

# **Beneficiaries Performance Measures**

No Beneficiaries Performance Measures found.

### **Activity Locations**

No Activity Locations found.

# **Other Funding Sources Budgeted - Detail**

# No Other Match Funding Sources Found

Other Funding Sources No Other Funding Sources Found Total Other Funding Sources Amount



1002-02-4 Yankton HFH - 817 Capital Street

### Activitiy Category:

Rehabilitation/reconstruction of residential structures

Project Number:

4

Projected Start Date: 05/01/2009

Benefit Type: Direct ( HouseHold )

### National Objective: NSP Only - LMMI

Activity Status: Completed Project Title: Redevelopment/Reconstruction Projected End Date: 08/31/2010 Completed Activity Actual End Date:

### **Responsible Organization:**

Habitat for Humanity of Yankton County

Overall	Jan 1 thru Mar 31, 2013	To Date
Total Projected Budget from All Sources	N/A	\$61,504.28
Total Budget	\$0.00	\$61,504.28
Total Obligated	\$0.00	\$61,504.28
Total Funds Drawdown	\$0.00	\$61,504.28
Program Funds Drawdown	\$0.00	\$54,800.13
Program Income Drawdown	\$0.00	\$6,704.15
Program Income Received	\$3,072.00	\$9,216.00
Total Funds Expended	\$0.00	\$61,504.28
Match Contributed	\$0.00	\$0.00

### **Activity Description:**

Redevelopment of vacant property - New Construction of a previously acquired/demolished single family home.

### **Location Description:**

817 Capital Street, Yankton, Yankton County, SD

### **Activity Progress Narrative:**

	This Report Period	Cumulative Actual Total / Expected
	Total	Total
# of Properties	0	1/1
	This Report Period	Cumulative Actual Total / Expected
	Total	Total
# of Housing Units	0	1/1
# of Singlefamily Units	0	1/1



	This Report Period			Cumula	Cumulative Actual Total / Expected		
	Low Mod Total		Low	Low Mod		Total Low/Mod%	
# of Households	0	0	0	1/0	0/1	1/1	100.00
# Owner Households	0	0	0	1/0	0/1	1/1	100.00

# **Activity Locations**

No Activity Locations found.

# **Other Funding Sources Budgeted - Detail**

Other Funding Sources	Amount
Personal Funds	\$19,425.87
Total Other Funding Sources	\$0.00



1004-02-3 NHS-Demolition of Blighted Structure-Wall

Activitiy Category:	Activity Status:	
Clearance and Demolition	Under Way	
Project Number:	Project Title:	
3	Clearance and Demolition	
Projected Start Date:	Projected End Date:	
05/01/2009	12/31/2010	
Benefit Type: Direct ( HouseHold )	Completed Activity Actual E	ind Date:
National Objective:	Responsible Organization:	
NSP Only - LMMI	NeighborWorks Dakota Home Re	sources
Overall	Jan 1 thru Mar 31, 2013	To Date
Total Projected Budget from All Sources	N/A	\$5,800.00
Total Budget	\$0.00	\$5,800.00
Total Obligated	\$0.00	\$5,800.00
Total Funds Drawdown	\$0.00	\$5,800.00
Program Funds Drawdown	\$0.00	\$5,800.00
Program Income Drawdown	\$0.00	\$0.00
Program Income Received	\$0.00	\$0.00
Total Funds Expended	\$0.00	\$5,800.00

**Match Contributed** 

### **Activity Description:**

Acquisition and demolition of 1 vacant blighted single family home (Activity No. 1004-02-3). Cleared lot will be redeveloped (1004-02-4) with a single family home for sale to a household at or below 120% AMI. Beneficiary data will be reported under activity no. 1004-02-4 to avoid duplication of data.

\$0.00

### **Location Description:**

605 Glenn Street, Wall, Pennington County, SD

### **Activity Progress Narrative:**

Developer is having difficulty identifying a potential homebuyer. Considering converting this overall activity (1004-02-3 and 1004-02-4) to rental.

### **Accomplishments Performance Measures**

	This Report Period	Cumulative Actual Total / Expected
	Total	Total
# of Properties	0	0/1
	This Report Period	Cumulative Actual Total / Expected
	Total	Total
# of Housing Units	0	0/1

\$0.00



# of Singlefamily Units

0

0/1

### **Beneficiaries Performance Measures**

	This Report Period		<b>Cumulative Actual Total / Expected</b>				
	Low	Mod	Total	Low	Mod	Total Low/	Mod%
# of Households	0	0	0	0/0	0/0	0/0	0

# **Activity Locations**

No Activity Locations found.

# **Other Funding Sources Budgeted - Detail**

Other Funding Sources	Amount
Personal Funds	\$25,422.41
Total Other Funding Sources	\$0.00



Activitiy Category:	Activity Status:	
Rehabilitation/reconstruction of residential structures	Under Way	
Project Number:	Project Title:	
4	Redevelopment/Reconstruction	
Projected Start Date:	Projected End Date:	
05/01/2009	12/31/2010	
Benefit Type: Direct(HouseHold)	Completed Activity Actual	End Date:
National Objective:	Responsible Organization:	
NSP Only - LMMI	NeighborWorks Dakota Home R	lesources
Overall	Jan 1 thru Mar 31, 2013	To Date

1004-02-4

Overall	Jan 1 thru Mar 31, 2013	To Date
Total Projected Budget from All Sources	N/A	\$151,293.00
Total Budget	\$0.00	\$151,293.00
Total Obligated	\$0.00	\$151,293.00
Total Funds Drawdown	\$0.00	\$131,155.33
Program Funds Drawdown	\$0.00	\$131,155.33
Program Income Drawdown	\$0.00	\$0.00
Program Income Received	\$0.00	\$0.00
Total Funds Expended	\$0.00	\$131,155.33
NeighborWorks Dakota Home Resources	\$0.00	\$131,155.33
Match Contributed	\$0.00	\$25,422.41

### **Activity Description:**

Acquisition and demolition of 1 vacant blighted single family home (Activity No. 1004-02-3). Cleared lot will be redeveloped (1004-02-4) with a single family home for sale to a household at or below 120% AMI.

### **Location Description:**

605 Glenn Street, Wall, Pennington County, SD

### **Activity Progress Narrative:**

Developer is having difficulty identifying a potential homebuyer. Considering converting this overall activity (1004-02-3 and 1004-02-4) to rental.

	This Report Period	<b>Cumulative Actual Total / Expected</b>
	Total	Total
# of Properties	0	0/0
	This Report Period	Cumulative Actual Total / Expected
	Total	Total
# of Housing Units	0	0/1



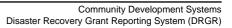
	This Report Period		Cumulative Actual Total / Exp		xpected		
	Low	Mod	Total	Low	Mod	Total Low/	Mod%
# of Households	0	0	0	0/0	0/0	0/1	0

# **Activity Locations**

No Activity Locations found.

# **Other Funding Sources Budgeted - Detail**

Other Funding Sources	Amount
Lender Loan	\$8,370.79
Total Other Funding Sources	\$0.00





Activitiy Category:	Activity Status:
Acquisition - general	Completed
Project Number:	Project Title:
2	Acquisition
Projected Start Date:	Projected End Date:
01/01/2010	02/28/2011
Benefit Type:	Completed Activity Actual End Date:
Direct (HouseHold)	03/28/2013
National Objective:	Responsible Organization:
NSP Only - LMMI	Black Hills Area Habitat for Humanity

Overall	Jan 1 thru Mar 31, 2013	To Date
Total Projected Budget from All Sources	N/A	\$124,878.00
Total Budget	\$0.00	\$124,878.00
Total Obligated	\$0.00	\$124,878.00
Total Funds Drawdown	\$9,280.26	\$124,878.00
Program Funds Drawdown	\$9,280.26	\$124,878.00
Program Income Drawdown	\$0.00	\$0.00
Program Income Received	\$0.00	\$0.00
Total Funds Expended	\$9,280.26	\$124,878.00
Black Hills Area Habitat for Humanity	\$9,280.26	\$124,878.00
Match Contributed	\$0.00	\$0.00

### **Activity Description:**

Acquisition and rehabilitation of 1 foreclosed single family home for sale to homebuyer at or below 60% AMI.

### **Location Description:**

421 East Idaho Street, Rapid City (Pennington County)

### **Activity Progress Narrative:**

This activity is now completed. The property has been sold to an income eligible household.

	This Report Period	Cumulative Actual Total / Expected
	Total	Total
# of Properties	1	1/1
# of Parcels acquired voluntarily	1	1/1
Total acquisition compensation to	100000	100000/100000

This Report Period	<b>Cumulative Actual Total / Expected</b>
Total	Total



# of Housing Units	1	1/1
# of Singlefamily Units	1	1/1

	This Report Period		Cumulative Actual Total / Expected				
	Low	Mod	Total	Low	Mod	Total Lo	w/Mod%
# of Households	0	1	1	0/0	1/1	1/1	100.00
# Owner Households	0	1	1	0/0	1/1	1/1	100.00

# **Activity Locations**

Address	City	County	State	Zip	Status / Accept
421 East Idaho Street	Rapid City		South Dakota	57701-	Match / N

# **Other Funding Sources Budgeted - Detail**

Other Funding Sources	Amount
Personal Funds	\$946.00
Total Other Funding Sources	\$0.00



1009-00-3 Lower Brule Sioux Tribe Demolition Project

Activitiy Category:	Activity Status:	
Clearance and Demolition	Under Way	
Project Number:	Project Title:	
3	Clearance and Demolition	
Projected Start Date:	Projected End Date:	
05/01/2009	12/31/2012	
Benefit Type: Direct ( HouseHold )	Completed Activity Actual End Date:	
National Objective:	Responsible Organization:	
NSP Only - LMMI	Lower Brule Sioux Tribe	
Overall	Jan 1 thru Mar 31, 2013	To Date
Overall Total Projected Budget from All Sources	<b>Jan 1 thru Mar 31, 2013</b> N/A	<b>To Date</b> \$120,300.00
Total Projected Budget from All Sources	N/A	\$120,300.00
Total Projected Budget from All Sources Total Budget	N/A \$0.00	\$120,300.00 \$120,300.00
Total Projected Budget from All Sources Total Budget Total Obligated	N/A \$0.00 \$0.00	\$120,300.00 \$120,300.00 \$120,300.00
Total Projected Budget from All Sources Total Budget Total Obligated Total Funds Drawdown	N/A \$0.00 \$0.00 \$0.00	\$120,300.00 \$120,300.00 \$120,300.00 \$16,500.00
Total Projected Budget from All Sources Total Budget Total Obligated Total Funds Drawdown Program Funds Drawdown	N/A \$0.00 \$0.00 \$0.00 \$0.00	\$120,300.00 \$120,300.00 \$120,300.00 \$16,500.00 \$15,160.00
Total Projected Budget from All Sources Total Budget Total Obligated Total Funds Drawdown Program Funds Drawdown Program Income Drawdown	N/A \$0.00 \$0.00 \$0.00 \$0.00 \$0.00	\$120,300.00 \$120,300.00 \$120,300.00 \$16,500.00 \$15,160.00 \$1,340.00
Total Projected Budget from All Sources Total Budget Total Obligated Total Funds Drawdown Program Funds Drawdown Program Income Drawdown Program Income Received	N/A \$0.00 \$0.00 \$0.00 \$0.00 \$0.00 \$0.00	\$120,300.00 \$120,300.00 \$120,300.00 \$16,500.00 \$15,160.00 \$1,340.00 \$0.00

### **Activity Description:**

Demolition and clearance of 6 blighted buildings/foundations. Cleared lots will be redeveloped with single family housing for resale to a households at or below 50% AMI.

### **Location Description:**

131 Police Drive, 228 Sitting Bull, 517 Sitting Bull, 726 Crazy Horse, 511 Gall & 501 Spotted Tail, Lower Brule, Lyman County, South Dakota

### **Activity Progress Narrative:**

Activity was slowed due to a need for updated bids and due to the season. We anticipate that it will be underway again 2nd quarter 2013.

	This Report Period	<b>Cumulative Actual Total / Expected</b>
	Total	Total
# of Properties	0	0/6
# of buildings (non-residential)	0	0/6

This Report Period	Cumulative Actual Total / Expected
Total	Total



# of Housing Units

0

0/0

### **Beneficiaries Performance Measures**

	This	This Report Period		Cumulative Actual Total / Expected			
	Low	Mod	Total	Low	Mod	Total Low/	Mod%
# of Households	0	0	0	0/0	0/0	0/0	0

### **Activity Locations**

No Activity Locations found.

# **Other Funding Sources Budgeted - Detail**

# No Other Match Funding Sources Found

### **Other Funding Sources**

No Other Funding Sources Found Total Other Funding Sources Amount





Activitiy Category:	Activity Status:	
Construction of new housing	Under Way	
Project Number:	Project Title:	
4	Redevelopment/Reconstruction	
Projected Start Date:	Projected End Date:	
05/01/2009	12/31/2011	
<b>Benefit Type:</b> Direct ( HouseHold )	Completed Activity Actual I	End Date:
National Objective:	Responsible Organization:	
NSP Only - LMMI	Faulkton Development Corp.	
Overall	Jan 1 thru Mar 31, 2013	To Date
Total Projected Budget from All Sources		<b>*</b> • • • • • • • •
Total Projected Budget from All Sources	N/A	\$96,326.00
Total Budget	N/A \$0.00	\$96,326.00 \$96,326.00
Total Budget	\$0.00	\$96,326.00
Total Budget Total Obligated	\$0.00 \$0.00	\$96,326.00 \$96,326.00
Total Budget Total Obligated Total Funds Drawdown	\$0.00 \$0.00 \$0.00	\$96,326.00 \$96,326.00 \$86,938.76
Total Budget Total Obligated Total Funds Drawdown Program Funds Drawdown	\$0.00 \$0.00 \$0.00 \$0.00	\$96,326.00 \$96,326.00 \$86,938.76 \$65,164.04
Total Budget Total Obligated Total Funds Drawdown Program Funds Drawdown Program Income Drawdown	\$0.00 \$0.00 \$0.00 \$0.00 \$0.00	\$96,326.00 \$96,326.00 \$86,938.76 \$65,164.04 \$21,774.72

### **Activity Description:**

**Match Contributed** 

Redevelopment of a vacant property (purchased by the applicant) with a single family home to be resold to a household at or below 80% AMI.

\$0.00

\$0.00

### **Location Description:**

1113 Pearl Street (city changed address from 306 9th Avenue South), Faulkton, Faulk County, SD

### **Activity Progress Narrative:**

Faulkton Development Corp.

A potential eligible homebuyer has been identified subject to USDA Rural Development approval for a Direct Loan.

### **Accomplishments Performance Measures**

This Report Period	Cumulative Actual Total / Expected
Total	Total
0	0/0
This Report Period	Cumulative Actual Total / Expected
Total	Total
0	0/1
	Total 0 This Report Period Total

\$86,938.76

\$0.00



	This	This Report Period		<b>Cumulative Actual Total / Expected</b>			
	Low	Mod	Total	Low	Mod	Total Low/I	Mod%
# of Households	0	0	0	0/0	0/1	0/1	0

# **Activity Locations**

No Activity Locations found.

# **Other Funding Sources Budgeted - Detail**

Other Funding Sources	Amount
Personal Funds	\$2,669.71
Total Other Funding Sources	\$0.00



1014-00-4 **Mission HFH House #22** 

### **Activitiy Category:**

Rehabilitation/reconstruction of residential structures

**Project Number:** 

4

**Projected Start Date:** 

06/01/2009

**Benefit Type:** Direct (HouseHold)

# National Objective:

NSP Only - LMMI

# **Activity Status:** Under Way **Project Title:** Redevelopment/Reconstruction

**Projected End Date:** 12/31/2010

### **Completed Activity Actual End Date:**

### **Responsible Organization:**

Sicangu Tikiaga Okiciyapi HFH, Inc.

Overall Total Projected Budget from All Sources	<b>Jan 1 thru Mar 31, 2013</b> N/A	<b>To Date</b> \$72,050.00
Total Budget	\$0.00	\$72,050.00 \$72,050.00
Total Obligated Total Funds Drawdown	\$0.00 \$0.00	\$72,050.00 \$33,088.40
Program Funds Drawdown	\$0.00	\$33,088.40 \$33,088.40
Program Income Drawdown	\$0.00	\$0.00
Program Income Received Total Funds Expended	\$0.00 \$0.00	\$0.00 \$33.088.40
Sicangu Tikiaga Okiciyapi HFH, Inc.	\$0.00	\$33,088.40 \$33,088.40
Match Contributed	\$0.00	\$0.00

### **Activity Description:**

Redevelopment of a vacant lot with a single family home to be resold to a household at or below 80% AMI.

### **Location Description:**

150 West 3rd Street, Mission, Todd County, SD

### **Activity Progress Narrative:**

A potential homebuyer has been identified.

	This Report Period	Cumulative Actual Total / Expected
	Total	Total
# of Properties	0	0/1
	This Report Period	Cumulative Actual Total / Expected
	Total	Total
# of Housing Units	0	0/1



	This Report Period			Cumulative	Actual Total / E	xpected	
	Low	Mod	Total	Low	Mod	Total Low/I	Mod%
# of Households	0	0	0	0/0	0/1	0/1	0

# **Activity Locations**

No Activity Locations found.

# **Other Funding Sources Budgeted - Detail**

# No Other Match Funding Sources Found

### **Other Funding Sources**

No Other Funding Sources Found Total Other Funding Sources



1020-01-4 1215 National Street

### Activitiy Category:

Rehabilitation/reconstruction of residential structures

Project Number:

4

Projected Start Date:

07/01/2009

Benefit Type: Direct ( HouseHold )

### National Objective: NSP Only - LMMI

Completed **Project Title:** Redevelopment/Reconstruction **Projected End Date:** 12/31/2010 **Completed Activity Actual End Date:** 

**Activity Status:** 

### **Responsible Organization:**

Habitat for Humanity of Yankton County

Overall	Jan 1 thru Mar 31, 2013	To Date
Total Projected Budget from All Sources	N/A	\$78,719.46
Total Budget	\$0.00	\$78,719.46
Total Obligated	\$0.00	\$78,719.46
Total Funds Drawdown	\$0.00	\$78,719.46
Program Funds Drawdown	\$0.00	\$59,482.05
Program Income Drawdown	\$0.00	\$19,237.41
Program Income Received	\$2,624.04	\$5,248.08
Total Funds Expended	\$0.00	\$78,719.46
Match Contributed	\$0.00	\$0.00

### **Activity Description:**

Acquisition and Redevelopment of vacant property - New Construction-this activity is 1/2 of a twin home - each home will be sold to a household at or below 60% AMI.

# **Location Description:**

1215 National Street, Yankton, Yankton County, SD

# **Activity Progress Narrative:**

	This Report Period	Cumulative Actual Total / Expected
	Total	Total
# of Properties	0	1/1
	This Report Period	Cumulative Actual Total / Expected
	Total	Total
# of Housing Units	0	1/1
# of Singlefamily Units	0	1/1



	This Report Period			Cumula	Cumulative Actual Total / Expected			
	Low	Mod	Total	Low	Mod	Total L	.ow/Mod%	
# of Households	0	0	0	0/0	1/1	1/1	100.00	
# Owner Households	0	0	0	0/0	1/1	1/1	100.00	

# **Activity Locations**

No Activity Locations found.

# **Other Funding Sources Budgeted - Detail**

Other Funding Sources Personal Funds	<b>Amount</b> \$8,923.04
Total Other Funding Sources	\$0.00



1021-02-4 Ellsworth House - Lot 25

### Activitiy Category:

Rehabilitation/reconstruction of residential structures

Project Number:

4

Projected Start Date:

07/01/2009

Benefit Type: Direct ( HouseHold )

# National Objective:

NSP Only - LMMI

# Activity Status:

Under Way **Project Title:** Redevelopment/Reconstruction **Projected End Date:** 

08/31/2011

### **Completed Activity Actual End Date:**

### **Responsible Organization:**

Oglala Sioux Tribe Partnership for Housing, Inc.

Overall	Jan 1 thru Mar 31, 2013	To Date
Total Projected Budget from All Sources	N/A	\$90,000.00
Total Budget	\$0.00	\$90,000.00
Total Obligated	\$0.00	\$90,000.00
Total Funds Drawdown	\$0.00	\$75,572.34
Program Funds Drawdown	\$0.00	\$75,572.34
Program Income Drawdown	\$0.00	\$0.00
Program Income Received	\$0.00	\$0.00
Total Funds Expended	\$0.00	\$75,572.34
Oglala Sioux Tribe Partnership for Housing, Inc.	\$0.00	\$75,572.34
Match Contributed	\$0.00	\$0.00

### **Activity Description:**

Rehabilitation of a vacant home that was previously place on the property in an existing neighborhood. The home will be sold to a household at or below 80% AMI.

### **Location Description:**

Lot 25, Fraggle Rock/Old Golf Course Subdivision, Pine Ridge, Shannon County, SD

### **Activity Progress Narrative:**

Potential homebuyer has been identified. Will be sold when homebuyer is determined to be income-eligible and lender loan approval has been received.

	This Report Period	Cumulative Actual Total / Expected
	Total	Total
# of Properties	0	0/1
	This Report Period	Cumulative Actual Total / Expected
	Total	Total
# of Housing Units	0	0/1
# of Singlefamily Units	0	0/1
	26	



	This Report Period			Cumulative Actual Total / Expected			
	Low	Mod	Total	Low	Mod	Total Low/	Mod%
# of Households	0	0	0	0/0	0/1	0/1	0

# **Activity Locations**

No Activity Locations found.

# **Other Funding Sources Budgeted - Detail**

Other Funding Sources	Amount
Other Loan Source	\$45,000.00
Total Other Funding Sources	\$0.00



1021-03-4 Ellsworth House - Lot 26

### Activitiy Category:

Rehabilitation/reconstruction of residential structures

Project Number:

4

Projected Start Date:

07/01/2009

Benefit Type: Direct ( HouseHold )

# National Objective:

NSP Only - LMMI

# Activity Status:

Under Way **Project Title:** Redevelopment/Reconstruction **Projected End Date:** 

08/31/2011

### **Completed Activity Actual End Date:**

### **Responsible Organization:**

Oglala Sioux Tribe Partnership for Housing, Inc.

Overall	Jan 1 thru Mar 31, 2013	To Date
Total Projected Budget from All Sources	N/A	\$90,000.00
Total Budget	\$0.00	\$90,000.00
Total Obligated	\$0.00	\$90,000.00
Total Funds Drawdown	\$0.00	\$78,383.69
Program Funds Drawdown	\$0.00	\$78,383.69
Program Income Drawdown	\$0.00	\$0.00
Program Income Received	\$0.00	\$0.00
Total Funds Expended	\$0.00	\$78,383.69
Oglala Sioux Tribe Partnership for Housing, Inc.	\$0.00	\$78,383.69
Match Contributed	\$0.00	\$0.00

### **Activity Description:**

Rehabilitation of a vacant home that was previously place on the property in an existing neighborhood. The home will be sold to a household at or below 80% AMI.

### **Location Description:**

Lot 26, Fraggle Rock/Old Golf Course Subdivision, Pine Ridge, Shannon County, SD

### **Activity Progress Narrative:**

Potential homebuyer has been identified. Will be sold when homebuyer is determined to be income-eligible and lender loan approval has been received.

	This Report Period	Cumulative Actual Total / Expected
	Total	Total
# of Properties	0	0/1
	This Report Period	<b>Cumulative Actual Total / Expected</b>
	Total	Total
# of Housing Units	0	0/1
# of Singlefamily Units	0	0/1
	28	



	This Report Period			Cumulative	Actual Total / E	xpected	
	Low	Mod	Total	Low	Mod	Total Low/	Mod%
# of Households	0	0	0	0/0	0/1	0/1	0

# **Activity Locations**

No Activity Locations found.

# **Other Funding Sources Budgeted - Detail**

Other Funding Sources	Amount
Other Loan Source	\$45,000.00
Total Other Funding Sources	\$0.00



1021-05-4	
Wicoti Project - Lot 2	2

Activitiy Category:	Activity Status:	
Construction of new housing	Under Way	
Project Number:	Project Title:	
4	Redevelopment/Reconstruction	
Projected Start Date:	Projected End Date:	
07/01/2009	08/31/2013	
Benefit Type: Direct(HouseHold)	Completed Activity Actual End Date:	
National Objective:	Responsible Organization:	
NSP Only - LMMI	Oglala Sioux Tribe Partnership for	Housing, Inc.
Overall	Jan 1 thru Mar 31, 2013	To Date
Total Projected Budget from All Sources	N/A	\$120,000.00
Total Budget	\$0.00	\$120,000.00
Total Obligated	\$0.00	\$120,000.00
Total Funds Drawdown	\$0.00	\$0.00
Program Funds Drawdown	\$0.00	\$0.00
Program Income Drawdown	\$0.00	\$0.00
Program Income Received	\$0.00	\$0.00
0	<b>\$0.00</b>	+

# Activity Description:

**Match Contributed** 

The project involves the new construction of a single family home on a vacant lot within an existing neighborhood. The home will be sold to a household at or below 80% AMI.

\$0.00

\$0.00

### **Location Description:**

Lot 2, Fraggle Rock/Old Golf Course Subdivision, Pine Ridge, Shannon County, SD

### **Activity Progress Narrative:**

NSP Loan has been closed and construction is expected to begin second quarter 2013.

### **Accomplishments Performance Measures**

Oglala Sioux Tribe Partnership for Housing, Inc.

No Accomplishments Performance Measures found.

### **Beneficiaries Performance Measures**

No Beneficiaries Performance Measures found.

\$0.00

\$0.00



No Activity Locations found.

# **Other Funding Sources Budgeted - Detail**

Other Funding Sources	Amount
Personal Funds	\$2,300.00
Total Other Funding Sources	\$0.00



Activitiy Category:	Activity Status:	
Construction of new housing	Under Way	
Project Number:	Project Title:	
4	Redevelopment/Reconstruction	
Projected Start Date:	Projected End Date:	
07/01/2009	08/31/2011	
Benefit Type: Direct(HouseHold)	Completed Activity Actual End Date:	
National Objective:	Responsible Organization:	
NSP Only - LMMI	Oglala Sioux Tribe Partnership f	or Housing, Inc.
Overall	Jan 1 thru Mar 31, 2013	To Date
Total Projected Budget from All Sources	N/A	\$116,030.00
Total Budget	\$0.00	\$116,030.00
Total Obligated	\$0.00	\$116,030.00
Total Funds Drawdown	\$0.00	\$74,044.13
Program Funds Drawdown	\$0.00	\$70,242.67
Program Income Drawdown	\$0.00	\$3,801.46

\$0.00

\$0.00

\$0.00

\$0.00

The project involves the new construction of a single family home on a vacant lot within an existing neighborhood. The home

### **Location Description:**

**Activity Description:** 

**Program Income Received** 

**Total Funds Expended** 

**Match Contributed** 

Lot 13, Fraggle Rock/Old Golf Course Subdivision, Pine Ridge, Shannon County, SD

### **Activity Progress Narrative:**

will be sold to a household at or below 80% AMI.

Potential homebuyer has been identified. Will be sold when lender loan approval has been received.

### **Accomplishments Performance Measures**

Oglala Sioux Tribe Partnership for Housing, Inc.

No Accomplishments Performance Measures found.

### **Beneficiaries Performance Measures**

No Beneficiaries Performance Measures found.

\$0.00

\$0.00

\$74,044.13

\$74,044.13



No Activity Locations found.

# **Other Funding Sources Budgeted - Detail**

Other Funding Sources	Amount
Personal Funds	\$2,300.00
Total Other Funding Sources	\$0.00



1021-00-4	
Wicoti Project - Lot	27

4004 00 4

Activitiy Category:	Activity Status:	
Construction of new housing	Under Way	
Project Number:	Project Title:	
4	Redevelopment/Reconstruction	
Projected Start Date:	Projected End Date:	
07/01/2009	08/31/2013	
Benefit Type: Direct(HouseHold)	Completed Activity Actual	End Date:
National Objective:	Responsible Organization:	
NSP Only - LMMI	Oglala Sioux Tribe Partnership f	or Housing, Inc.
Overall	Jan 1 thru Mar 31, 2013	To Date
Total Projected Budget from All Sources	N/A	\$120,000.00
Total Budget	\$0.00	\$120,000.00
Total Obligated	\$0.00	\$120,000.00
Total Funds Drawdown	\$0.00	\$0.00
Program Funds Drawdown	\$0.00	\$0.00
Program Income Drawdown	\$0.00	\$0.00
Program Income Received	\$0.00	\$0.00

Match Contributed

**Total Funds Expended** 

### **Activity Description:**

The project involves the new construction of a single family home on a vacant lot within an existing neighborhood. The home will be sold to a household at or below 80% AMI.

\$0.00

\$0.00

\$0.00

### **Location Description:**

Lot 27, Fraggle Rock/Old Golf Course Subdivision, Pine Ridge, Shannon County, SD

### **Activity Progress Narrative:**

NSP Loan has been closed and construction is expected to begin second quarter 2013.

### **Accomplishments Performance Measures**

Oglala Sioux Tribe Partnership for Housing, Inc.

No Accomplishments Performance Measures found.

### **Beneficiaries Performance Measures**

No Beneficiaries Performance Measures found.

\$0.00

\$0.00

\$0.00



No Activity Locations found.

# **Other Funding Sources Budgeted - Detail**

Other Funding Sources	Amount
Personal Funds	\$2,300.00
Total Other Funding Sources	\$0.00



1024-00-4 Locust Street Apartments

Activitiy Category:	Activity Status:	
Rehabilitation/reconstruction of residential structures	Completed	
Project Number:	Project Title:	
4	Redevelopment/Reconstruction	
Projected Start Date:	Projected End Date:	
09/01/2009	09/30/2010	
Benefit Type: Direct ( HouseHold )	Completed Activity Actual	End Date:
National Objective:	Responsible Organization:	
NSP Only - LMMI	Ability Building Services, Inc.	
Overall	Jan 1 thru Mar 31, 2013	To Date
Total Projected Budget from All Sources	N/A	\$795,063.00
Total Budget	\$0.00	\$795,063.00
Total Obligated	\$0.00	\$795,063.00
Total Funds Drawdown	\$0.00	\$795,063.00
Program Funds Drawdown	\$0.00	\$726,944.68
Program Income Drawdown	\$0.00	\$68,118.32
Program Income Received	\$13,012.00	\$14,352.00
Total Funds Expended	\$0.00	\$795,063.00

# Activity Description:

**Match Contributed** 

Acquisition of a vacant property to be redeveloped into 8 rental units for persons with developmental disabilities - 6 units targeted to households at or below 50% AMI and 2 units targeted to households at or below 80% AMI.

\$0.00

### **Location Description:**

210 Locust Street, Yankton, Yankton County

### **Activity Progress Narrative:**

### **Accomplishments Performance Measures**

	This Report Period	<b>Cumulative Actual Total / Expected</b>
	Total	Total
# of Properties	0	1/1
	This Report Period	Cumulative Actual Total / Expected
	Total	Total
# of Housing Units	0	8/8
# of Multifamily Units	0	8/8

\$0.00



	This Report Period			Cumulative Actual Total / Expected		
	Low	Mod	Total	Low	Mod	Total Low/Mod%
# of Households	0	0	0	8/6	0/2	8/8 100.00
# Renter Households	0	0	0	8/6	0/2	8/8 100.00

## **Activity Locations**

No Activity Locations found.

## **Other Funding Sources Budgeted - Detail**

Other Funding Sources	Amount
Personal Funds	\$212,500.00
Total Other Funding Sources	\$0.00



1030-00-2-L Parkview Villa (fka Heritage Court)

Activitiy Category:	Activity Status:			
Acquisition - general	Under Way			
Project Number:	Project Title:			
2	Acquisition			
Projected Start Date:	Projected End Date:			
04/29/2010	08/31/2011			
Benefit Type: Direct ( HouseHold )	Completed Activity Actual End Date:			
National Objective:	<b>Responsible Organization:</b>			
NSP Only - LH - 25% Set-Aside	Parkview Villa, Inc.			
Overall	Jan 1 thru Mar 31, 2013	To Date		
Overall Total Projected Budget from All Sources	<b>Jan 1 thru Mar 31, 2013</b> N/A	<b>To Date</b> \$1,307,439.00		
Total Projected Budget from All Sources	N/A	\$1,307,439.00		
Total Projected Budget from All Sources Total Budget	N/A \$0.00	\$1,307,439.00 \$1,307,439.00		
Total Projected Budget from All Sources Total Budget Total Obligated	N/A \$0.00 \$0.51	\$1,307,439.00 \$1,307,439.00 \$1,307,439.00		
Total Projected Budget from All Sources Total Budget Total Obligated Total Funds Drawdown	N/A \$0.00 \$0.51 \$35,945.91	\$1,307,439.00 \$1,307,439.00 \$1,307,439.00 \$1,307,439.00		
Total Projected Budget from All Sources Total Budget Total Obligated Total Funds Drawdown Program Funds Drawdown	N/A \$0.00 \$0.51 \$35,945.91 \$35,945.91	\$1,307,439.00 \$1,307,439.00 \$1,307,439.00 \$1,307,439.00 \$1,203,174.61		
Total Projected Budget from All Sources Total Budget Total Obligated Total Funds Drawdown Program Funds Drawdown Program Income Drawdown	N/A \$0.00 \$0.51 \$35,945.91 \$35,945.91 \$0.00	\$1,307,439.00 \$1,307,439.00 \$1,307,439.00 \$1,307,439.00 \$1,203,174.61 \$104,264.39		
Total Projected Budget from All Sources Total Budget Total Obligated Total Funds Drawdown Program Funds Drawdown Program Income Drawdown Program Income Received	N/A \$0.00 \$0.51 \$35,945.91 \$35,945.91 \$0.00 \$0.00	\$1,307,439.00 \$1,307,439.00 \$1,307,439.00 \$1,307,439.00 \$1,203,174.61 \$104,264.39 \$0.00		

### **Activity Description:**

Acquisition and rehabilitation of a foreclosed, multifamily structure containing 34 units of rental housing. 30 of the 34 total units will be targeting to households at or below 50% AMI. Effective 9/29/11, the total budget was increased due to higher costs for rehab.

### **Location Description:**

105 SE Front Avenue, Wagner (Charles Mix County), SD

### **Activity Progress Narrative:**

Rehabilitation has been completed at this property. The activity will not be fully completed until several units are occupied by income eligible beneficiaries.

	This Report Period	<b>Cumulative Actual Total / Expected</b>
	Total	Total
# of Properties	0	0/1
# of Parcels acquired voluntarily	0	0/1
Total acquisition compensation to	0	0/712500



	This Report Period	Cumulative Actual Total / Expected
	Total	Total
# of Housing Units	0	0/30

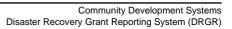
	This Report Period			Cumulative Actual Total / Expected			
	Low	Mod	Total	Low	Mod	Total Low/I	Mod%
# of Households	0	0	0	0/30	0/0	0/30	0

### **Activity Locations**

No Activity Locations found.

# **Other Funding Sources Budgeted - Detail**

Other Funding Sources	Amount
Other Loan Source	\$190,094.00
Total Other Funding Sources	\$0.00





Activitiy Category:	Activity Status:		
Acquisition - general	Completed		
Project Number:	Project Title:		
2	Acquisition		
Projected Start Date:	Projected End Date:		
04/29/2010	06/30/2012		
Benefit Type:	Completed Activity Actual End Date:		
Direct (HouseHold)	02/11/2013		
National Objective:	Responsible Organization:		
NSP Only - LH - 25% Set-Aside	Pheasant Valley Courtyard, LLC		
Overall	Jan 1 thru Mar 31, 2013	To Date	
Total Projected Budget from All Sources	N/A	\$1,599,500.00	
Total Budget	\$0.00	\$1,599,500.00	
Total Obligated	\$0.00	\$1,599,500.00	
Total Funds Drawdown	\$40,000.00	\$1,599,500.00	
Program Funds Drawdown	\$40,000.00	\$1,599,500.00	
Program Income Drawdown	\$0.00	\$0.00	
Program Income Received	\$0.00	\$0.00	

Pheasant Valley Courtyard, LLC Match Contributed

**Total Funds Expended** 

## Activity Description:

Acquisition and rehabilitation of 2 foreclosed multifamily properties with 60 units of rental housing (30 elderly in one 3-story elevator building, and 30 townhouse-style family units). There will be 28 units targeted to households at or below 50% AMI.

\$40,000.00

\$40,000.00

\$0.00

#### **Location Description:**

204 South 4th Street and 604 South Madison Street, Milbank (Grant County), SD

#### **Activity Progress Narrative:**

This activity is now completed and all units are occupied by income eligible households.

### **Accomplishments Performance Measures**

	This Report Period	Cumulative Actual Total / Expected
	Total	Total
# of Properties	1	1/2
# of Parcels acquired voluntarily	1	1/2
Total acquisition compensation to	1250000	1250000/13560

\$1,599,500.00

\$1,599,500.00

\$0.00



	This Report Period	<b>Cumulative Actual Total / Expected</b>
	Total	Total
# of Housing Units	28	28/28
# of Multifamily Units	28	28/28

	This Report Period			Cumulative Actual Total / Expected			
	Low	Mod	Total	Low	Mod	Total Lo	w/Mod%
# of Households	28	0	28	28/28	0/0	28/28	100.00
# Renter Households	28	0	28	28/28	0/0	28/28	100.00

# **Activity Locations**

Address	City	County	State	Zip	Status / Accept
604 South Madison Street	Milbank		South Dakota	57252-	Match / N
204 South 4th Street	Milbank		South Dakota	57252-	Match / N

# **Other Funding Sources Budgeted - Detail**

Other Funding Sources	Amount
Lender Loan	\$1,556,000.00
Other Loan Source	\$50,000.00
Personal Funds	\$225,000.00
Total Other Funding Sources	\$0.00



1032-00-4-L Pettigrew Heights Apartments

Activitiy Category:	Activity Status:
Construction of new housing	Completed
Project Number:	Project Title:
4	Redevelopment/Reconstruction
Projected Start Date:	Projected End Date:
04/29/2010	08/31/2011
Benefit Type:	Completed Activity Actual End Date:
Direct ( HouseHold )	03/21/2013
National Objective:	Responsible Organization:
NSP Only - LH - 25% Set-Aside	Pettigrew Heights Limited Partnership

Overall	Jan 1 thru Mar 31, 2013	To Date
Total Projected Budget from All Sources	N/A	\$862,000.00
Total Budget	(\$2,000.00)	\$862,000.00
Total Obligated	(\$2,000.00)	\$862,000.00
Total Funds Drawdown	\$26,615.00	\$862,000.00
Program Funds Drawdown	\$26,615.00	\$828,400.00
Program Income Drawdown	\$0.00	\$33,600.00
Program Income Received	\$0.00	\$0.00
Total Funds Expended	\$26,615.00	\$862,000.00
Pettigrew Heights Limited Partnership	\$26,615.00	\$862,000.00
Match Contributed	\$0.00	\$0.00

### **Activity Description:**

New construction of a four-story elevator building. Each residential floor will have a common area lounge and a guest room. There will be a total of 68 units in this building, with 30 units targeted to households at or below 50% AMI.

### **Location Description:**

501 West 11th Street, Sioux Falls (Minnehaha County), SD

### **Activity Progress Narrative:**

This activity is now completed and all units are occupied by income eligible households.

	This Report Period	<b>Cumulative Actual Total / Expected</b>
	Total	Total
# of Properties	0	0/0
# ELI Households (0-30% AMI)	13	13/0

	This Report Period	Cumulative Actual Total / Expected
	Total	Total
# of Housing Units	30	30/30



30

30/30

### **Beneficiaries Performance Measures**

	Thi	This Report Period		Cumulative Actual Total / Expected			
	Low	Mod	Total	Low	Mod	Total Lo	w/Mod%
# of Households	30	0	30	30/30	0/0	30/30	100.00
# Renter Households	30	0	30	30/30	0/0	30/30	100.00

## **Activity Locations**

Address	City	County	State	Zip	Status / Accept
301 South Spring Avenue	Sioux Falls		South Dakota	57104-	Match / N

# **Other Funding Sources Budgeted - Detail**

Other Funding Sources	Amount
HOME HTC	\$800,000.00 \$4,692,126.00
Lender Loan	\$141,746.00
Total Other Funding Sources	\$0.00





1033-01-4 Mobridge Community In-fill - 918

#### Activitiy Category:

Rehabilitation/reconstruction of residential structures

Project Number:

4

Projected Start Date:

06/24/2010

Benefit Type: Direct ( HouseHold )

#### National Objective: NSP Only - LMMI

Activity Status: Under Way Project Title:

Redevelopment/Reconstruction
Projected End Date:

08/31/2011

**Completed Activity Actual End Date:** 

### **Responsible Organization:**

Homes Are Possible, Inc. (HAPI)

Overall	Jan 1 thru Mar 31, 2013	To Date
Total Projected Budget from All Sources	N/A	\$128,478.54
Total Budget	\$0.00	\$128,478.54
Total Obligated	\$0.00	\$128,478.54
Total Funds Drawdown	\$0.00	\$94,538.74
Program Funds Drawdown	\$0.00	\$92,612.96
Program Income Drawdown	\$0.00	\$1,925.78
Program Income Received	\$2,340.15	\$2,340.15
Total Funds Expended	\$0.00	\$94,538.74
Homes Are Possible, Inc. (HAPI)	\$0.00	\$94,538.74
Match Contributed	\$0.00	\$0.00

### **Activity Description:**

A property owner in the City of Mobridge donated the vacant property to the applicant. The lot will be redeveloped with a single family home on a full basement for resale to a household at or below 50% AMI.

### **Location Description:**

918 2nd Street East, Mobridge, SD (Walworth County)

### **Activity Progress Narrative:**

Refund from real estate taxes was received. The construction is completed and developer is attempting to identify an eligible homebuyer.

	This Report Period	Cumulative Actual Total / Expected
	Total	Total
# of Properties	0	0/1
	This Report Period	Cumulative Actual Total / Expected
	Total	Total
# of Housing Units	0	0/1



	This Report Period		Cumulative	Actual Total / Ex	xpected		
	Low	Mod	Total	Low	Mod	Total Low/I	Mod%
# of Households	0	0	0	0/1	0/0	0/1	0

## **Activity Locations**

No Activity Locations found.

## **Other Funding Sources Budgeted - Detail**

### No Other Match Funding Sources Found

#### **Other Funding Sources**

No Other Funding Sources Found Total Other Funding Sources



1033-03-4 Mobridge Community In-fill - 217

### Activitiy Category:

Rehabilitation/reconstruction of residential structures

Project Number:

4

Projected Start Date:

06/24/2010

Benefit Type: Direct ( HouseHold )

#### National Objective: NSP Only - LMMI

Activity Status: Under Way

Project Title: Redevelopment/Reconstruction Projected End Date: 08/31/2011

Completed Activity Actual End Date:

### **Responsible Organization:**

Homes Are Possible, Inc. (HAPI)

Overall	Jan 1 thru Mar 31, 2013	To Date
Total Projected Budget from All Sources	N/A	\$98,020.78
Total Budget	\$0.00	\$98,020.78
Total Obligated	\$0.00	\$124,244.00
Total Funds Drawdown	\$0.00	\$88,882.48
Program Funds Drawdown	\$0.00	\$86,919.38
Program Income Drawdown	\$0.00	\$1,963.10
Program Income Received	\$2,340.15	\$2,340.15
Total Funds Expended	\$0.00	\$88,882.48
Homes Are Possible, Inc. (HAPI)	\$0.00	\$88,882.48
Match Contributed	\$0.00	\$0.00

### **Activity Description:**

A property owner in the City of Mobridge donated the vacant property to the applicant. The lot will be redeveloped with a single family home on a full basement for resale to a household at or below 50% AMI.

### **Location Description:**

217 9th Avenue East, Mobridge, SD (Walworth County). Effective 12/2/10-city changed house # from 117.

## Activity Progress Narrative:

A potential homebuyer has been identified and property is expected to be sold third quarter 2013.

	This Report Period	<b>Cumulative Actual Total / Expected</b>
	Total	Total
# of Properties	0	0/1



No Beneficiaries Performance Measures found.

## **Activity Locations**

No Activity Locations found.

### **Other Funding Sources Budgeted - Detail**

No Other Match Funding Sources Found

### Other Funding Sources No Other Funding Sources Found Total Other Funding Sources

Amount



1034-00-4 Prairie View Apartments

Activitiy Category:	Activity Status:	
Rehabilitation/reconstruction of residential structures	Completed	
Project Number:	Project Title:	
4	Redevelopment/Reconstruction	
Projected Start Date:	Projected End Date:	
06/24/2010	06/24/2011	
Benefit Type: Direct(HouseHold)	Completed Activity Actual	End Date:
National Objective:	<b>Responsible Organization:</b>	
NSP Only - LMMI	Ability Building Services, Inc.	
Overall	Jan 1 thru Mar 31, 2013	To Date
Total Projected Budget from All Sources	N/A	\$411,958.91
Total Budget	\$0.00	\$411,958.91
Total Obligated	\$0.00	\$411,958.91
Total Funds Drawdown	\$0.00	\$411,958.91
Program Funds Drawdown	\$0.00	\$356,141.70
Program Income Drawdown	\$0.00	\$55,817.21
Program Income Received	\$989.16	\$989.16
Total Funds Expended	\$0.00	\$411,958.91
Match Contributed	\$0.00	\$0.00

#### **Activity Description:**

Acquisition of a vacant property to be redeveloped into 6 rental units for persons with disabilities - 2 units targeted to households at or below 50% AMI (Activity No. 1034-00-4-L)and 4 units targeted to households at or below 80% AMI (Activity No. 1034-00-4).

#### **Location Description:**

Piper Street, Yankton, South Dakota (Yankton County)

#### **Activity Progress Narrative:**

	This Report Period	Cumulative Actual Total / Expected
	Total	Total
# of Properties	0	1/0
	This Report Period	Cumulative Actual Total / Expected
	Total	Total
# of Housing Units	0	4/4



0

### **Beneficiaries Performance Measures**

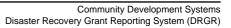
	Th	This Report Period		Cumulative Actual Total / Expected			
	Low	Mod	Total	Low	Mod	Total Lo	w/Mod%
# of Households	0	0	0	4/0	0/4	4/4	100.00
# Renter Households	0	0	0	4/0	0/4	4/4	100.00

# **Activity Locations**

No Activity Locations found.

## **Other Funding Sources Budgeted - Detail**

Other Funding Sources	Amount
Personal Funds	\$43,334.00
Total Other Funding Sources	\$0.00







1034-00-4-L Prairie View Apartments (25%)

Activitiy Category:	Activity Status:	
Rehabilitation/reconstruction of residential structures	Completed	
Project Number:	Project Title:	
4	Redevelopment/Reconstruction	
Projected Start Date:	Projected End Date:	
06/24/2010	06/24/2011	
Benefit Type: Direct ( HouseHold )	Completed Activity Actual	End Date:
National Objective:	Responsible Organization:	
NSP Only - LH - 25% Set-Aside	Ability Building Services, Inc.	
Overall	Jan 1 thru Mar 31, 2013	To Date
Total Projected Budget from All Sources	N/A	\$205,670.64
Total Budget	\$0.00	\$205,670.64
Total Obligated	\$0.00	\$205,670.64
Total Funds Drawdown	\$0.00	\$205,670.64
Program Funds Drawdown	\$0.00	\$177,803.87
Program Income Drawdown	\$0.00	\$27,866.77
Program Income Received	\$493.84	\$493.84
Total Funds Expended	\$0.00	\$205,670.64

# Activity Description:

**Match Contributed** 

Acquisition of a vacant property to be redeveloped into 6 rental units for persons with disabilities - 2 units targeted to households at or below 50% AMI (Activity No. 1034-00-4-L)and 4 units targeted to households at or below 80% AMI (Activity No. 1034-00-4).

\$0.00

#### **Location Description:**

Piper Street, Yankton, South Dakota (Yankton County)

#### **Activity Progress Narrative:**

### **Accomplishments Performance Measures**

	This Report Period	Cumulative Actual Total / Expected
	Total	Total
# of Housing Units	0	2/2
# of Multifamily Units	0	2/2

\$0.00



		This Report Period		Cumula	Cumulative Actual Total / Expected		
	Low	Mod	Total	Low	Mod	Total L	.ow/Mod%
# of Households	0	0	0	2/2	0/0	2/2	100.00
# Renter Households	0	0	0	2/2	0/0	2/2	100.00

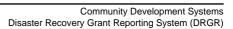
# **Activity Locations**

No Activity Locations found.

# **Other Funding Sources Budgeted - Detail**

No Other Match Funding Sources Found	
Other Funding Sources	

Personal Funds	\$21,666.00
Total Other Funding Sources	\$0.00



Amount



1035-00-4 Freedom Estates - Redevelopment

Activitiy Category:	Activity Status:	
Construction of new housing	Under Way	
Project Number:	Project Title:	
4	Redevelopment/Reconstruction	
Projected Start Date:	Projected End Date:	
06/24/2010	08/31/2012	
Benefit Type: Direct ( HouseHold )	Completed Activity Actual I	End Date:
National Objective:	Responsible Organization:	
NSP Only - LMMI	South Dakota Ellsworth Develop	ment Authority
Overall	Jan 1 thru Mar 31, 2013	To Date
Overall Total Projected Budget from All Sources	<b>Jan 1 thru Mar 31, 2013</b> N/A	<b>To Date</b> \$1,620,500.00
- · · · · · ·		
Total Projected Budget from All Sources	N/A	\$1,620,500.00
Total Projected Budget from All Sources Total Budget	N/A \$0.00	\$1,620,500.00 \$1,620,500.00
Total Projected Budget from All Sources Total Budget Total Obligated	N/A \$0.00 \$0.00	\$1,620,500.00 \$1,620,500.00 \$1,620,500.00
Total Projected Budget from All Sources Total Budget Total Obligated Total Funds Drawdown	N/A \$0.00 \$0.00 \$136,904.00	\$1,620,500.00 \$1,620,500.00 \$1,620,500.00 \$1,620,500.00
Total Projected Budget from All Sources Total Budget Total Obligated Total Funds Drawdown Program Funds Drawdown	N/A \$0.00 \$0.00 \$136,904.00 \$136,904.00	\$1,620,500.00 \$1,620,500.00 \$1,620,500.00 \$1,620,500.00 \$1,070,181.54
Total Projected Budget from All Sources Total Budget Total Obligated Total Funds Drawdown Program Funds Drawdown Program Income Drawdown	N/A \$0.00 \$136,904.00 \$136,904.00 \$0.00	\$1,620,500.00 \$1,620,500.00 \$1,620,500.00 \$1,620,500.00 \$1,070,181.54 \$550,318.46
Total Projected Budget from All Sources Total Budget Total Obligated Total Funds Drawdown Program Funds Drawdown Program Income Drawdown Program Income Received	N/A \$0.00 \$136,904.00 \$136,904.00 \$0.00 \$0.00	\$1,620,500.00 \$1,620,500.00 \$1,620,500.00 \$1,620,500.00 \$1,070,181.54 \$550,318.46 \$96.00

### **Activity Description:**

This property will be redeveloped into single family housing located outside of the excessive sound contours near Ellsworth Air Force Base. The new housing will provide an alternative location for mobile home owners and others currently located in the area, within the excessive sound contours, or moving into the area.

#### **Location Description:**

Liberty Boulevard/Highway14-16, Box Elder, South Dakota (Pennington County)

#### **Activity Progress Narrative:**

Construction of 12 homes is completed. A sale is pending for one home - to close April 2013.

### **Accomplishments Performance Measures**

No Accomplishments Performance Measures found.

### **Beneficiaries Performance Measures**

No Beneficiaries Performance Measures found.



# **Other Funding Sources Budgeted - Detail**

## No Other Match Funding Sources Found

#### **Other Funding Sources**

No Other Funding Sources Found Total Other Funding Sources Amount



1036-01-4 Canton Affordable Housing-N/C 1

Activitiy Category:	Activity Status:
Rehabilitation/reconstruction of residential structures	Completed
Project Number:	Project Title:
4	Redevelopment/Reconstruction
Projected Start Date:	Projected End Date:
08/04/2010	12/31/2011
Benefit Type: Direct(HouseHold)	Completed Activity Actual End Date:
National Objective:	Responsible Organization:
NSP Only - LMMI	Habitat for Humanity - Greater Sioux Falls
Overall	lan 1 thru Mar 31, 2013 To Date

Overall	Jan 1 thru Mar 31, 2013	To Date
Total Projected Budget from All Sources	N/A	\$29,300.00
Total Budget	\$0.00	\$29,300.00
Total Obligated	\$0.00	\$29,300.00
Total Funds Drawdown	\$0.00	\$29,300.00
Program Funds Drawdown	\$0.00	\$29,300.00
Program Income Drawdown	\$0.00	\$0.00
Program Income Received	\$976.68	\$976.68
Total Funds Expended	\$0.00	\$29,300.00
Match Contributed	\$0.00	\$0.00

### **Activity Description:**

This overall project involves the acquisition and demolition of a vacant, blighted property (Activity No. 1036-01-3) and redevelopment with a single family home (Activity No. 1036-01-4) for resale to a households at or below 80% AMI.

#### **Location Description:**

202 South Johnson Street, Lot 2, Canton, South Dakota (Lincoln County)

### **Activity Progress Narrative:**

	This Report Period	<b>Cumulative Actual Total / Expected</b>
	Total	Total
# of Housing Units	0	1/1
# of Singlefamily Units	0	1/1



	This Report Period		Cumula	<b>Cumulative Actual Total / Expected</b>			
	Low	Mod	Total	Low	Mod	Total L	ow/Mod%
# of Households	0	0	0	0/0	1/1	1/1	100.00
# Owner Households	0	0	0	0/0	1/1	1/1	100.00

# **Activity Locations**

No Activity Locations found.

# Other Funding Sources Budgeted - Detail

No O	ther	Match	Funding	Sources	Found
------	------	-------	---------	---------	-------

Other Funding Sources	Amount
Personal Funds	\$86,950.00
Total Other Funding Sources	\$0.00



1036-02-4 Canton Affordable Housing-N/C 2

Activitiy Category:	Activity Status:	
Rehabilitation/reconstruction of residential structures	Completed	
Project Number:	Project Title:	
4	Redevelopment/Reconstruction	
Projected Start Date:	Projected End Date:	
08/04/2010	12/31/2011	
Benefit Type: Direct ( HouseHold )	Completed Activity Actual I	End Date:
National Objective:	Responsible Organization:	
NSP Only - LMMI	Habitat for Humanity - Greater S	ioux Falls
Overall	Jan 1 thru Mar 31, 2013	To Date

Overall	Jan 1 thru Mar 31, 2013	To Date
Total Projected Budget from All Sources	N/A	\$29,300.00
Total Budget	\$0.00	\$29,300.00
Total Obligated	\$0.00	\$29,300.00
Total Funds Drawdown	\$0.00	\$29,300.00
Program Funds Drawdown	\$0.00	\$19,077.91
Program Income Drawdown	\$0.00	\$10,222.09
Program Income Received	\$976.68	\$976.68
Total Funds Expended	\$0.00	\$29,300.00
Match Contributed	\$0.00	\$0.00

### **Activity Description:**

This overall project involves the acquisition and demolition of a vacant, blighted property (Activity No. 1036-02-3) and redevelopment with a single family home (Activity No. 1036-02-4) for resale to a households at or below 80% AMI.

#### **Location Description:**

208 South Johnson Street, Lot 3, Canton, South Dakota (Lincoln County)

### **Activity Progress Narrative:**

	This Report Period	<b>Cumulative Actual Total / Expected</b>
	Total	Total
# of Housing Units	0	1/1
# of Singlefamily Units	0	1/1



	This Report Period		Cumula	<b>Cumulative Actual Total / Expected</b>			
	Low	Mod	Total	Low	Mod	Total L	ow/Mod%
# of Households	0	0	0	0/0	1/1	1/1	100.00
# Owner Households	0	0	0	0/0	1/1	1/1	100.00

# **Activity Locations**

No Activity Locations found.

# Other Funding Sources Budgeted - Detail

No C	Other	Match	Funding	Sources	Found
------	-------	-------	---------	---------	-------

Other Funding Sources	Amount
Personal Funds	\$86,950.00
Total Other Funding Sources	\$0.00



1038-00-2 Crow Creek Housing Auth Project

Activitiy Category:	Activity Status:		
Acquisition - general	Planned		
Project Number:	Project Title:		
2	Acquisition		
Projected Start Date:	Projected End Date:		
02/03/2011	08/03/2012		
Benefit Type: Direct ( HouseHold )	Completed Activity Actual End Date:		
National Objective:	Responsible Organization:		
NSP Only - LMMI	Crow Creek Housing Authority		
Overall	Jan 1 thru Mar 31, 2013	To Date	
Total Projected Budget from All Sources	N1/A		
	N/A	\$190,000.00	
Total Budget	N/A \$0.00	\$190,000.00 \$190,000.00	
Total Budget	\$0.00	\$190,000.00	
Total Budget Total Obligated	\$0.00 \$0.00	\$190,000.00 \$190,000.00	
Total Budget Total Obligated Total Funds Drawdown	\$0.00 \$0.00 \$0.00	\$190,000.00 \$190,000.00 \$0.00	
Total Budget Total Obligated Total Funds Drawdown Program Funds Drawdown	\$0.00 \$0.00 \$0.00 \$0.00	\$190,000.00 \$190,000.00 \$0.00 \$0.00	

Program Income Received	\$0.00
Total Funds Expended	\$0.00
Crow Creek Housing Authority	\$0.00
Match Contributed	\$0.00

### **Activity Description:**

Acquisition and rehabilitation of 3 foreclosed manufactured homes. The rehabitated homes will be rental properties.

### **Location Description:**

Three home sites at Fort Thompson, Buffalo County, South Dakota

### **Activity Progress Narrative:**

NSP loans have not closed yet. Will close upon receipt of NSP required documents and the activity will be underway at that time.

### **Accomplishments Performance Measures**

No Accomplishments Performance Measures found.

### **Beneficiaries Performance Measures**

No Beneficiaries Performance Measures found.

\$0.00 \$0.00



# No Activity Locations found.

# **Other Funding Sources Budgeted - Detail**

Other Funding Sources	Amount
Personal Funds	\$100,000.00
Total Other Funding Sources	\$0.00





Activitiy Category:	Activity Status:	
Rehabilitation/reconstruction of residential structures	Under Way	
Project Number:	Project Title:	
2	Acquisition	
Projected Start Date:	Projected End Date:	
04/28/2011	10/01/2012	
Benefit Type: Direct(HouseHold)	Completed Activity Actual	End Date:
National Objective:	Responsible Organization:	
NSP Only - LH - 25% Set-Aside	Sakura, LLC	
Overall	Jan 1 thru Mar 31, 2013	To Date
Total Projected Budget from All Sources	N/A	\$666,005.00
Total Budget	\$0.00	\$666,005.00
Total Obligated	\$0.00	\$666,005.00
Total Funds Drawdown	\$0.00	\$427,857.69
Program Funds Drawdown	\$0.00	\$421,489.75
Program Income Drawdown	\$0.00	\$6,367.94
Program Income Received	\$4,125.00	\$4,125.00
Total Funds Expended	\$0.00	\$427,857.69
Sakura, LLC	\$0.00	\$427,857.69
Match Contributed	\$0.00	\$0.00

### **Activity Description:**

This activity involves the acquisition and rehabilitation of a foreclosed, multifamily property consisting of 8 six-plex buildings containing 48 townhouse units. 12 of the 48 units are targeted to households at or below 50% AMI.

#### **Location Description:**

1714 North 7th Street, Rapid City, SD (Pennington County)

### **Activity Progress Narrative:**

Exterior work has not been completed yet due to seasonal issues. Developer anticipates rehab of additional units. Awaiting new bids.

### **Accomplishments Performance Measures**

No Accomplishments Performance Measures found.

### **Beneficiaries Performance Measures**

No Beneficiaries Performance Measures found.



# **Activity Locations**

No Activity Locations found.

# **Other Funding Sources Budgeted - Detail**

Other Funding Sources	Amount
Lender Loan	\$1,600,000.00
Other Loan Source	\$200,000.00
Personal Funds	\$262,237.00
Total Other Funding Sources	\$0.00





Activitiy Category:	Activity Status:	
Construction of new housing	Under Way	
Project Number:	Project Title:	
4	Redevelopment/Reconstruction	
Projected Start Date:	Projected End Date:	
09/13/2012	02/13/2013	
Benefit Type: Direct ( HouseHold )	Completed Activity Actual	End Date:
National Objective:	Responsible Organization:	
NSP Only - LMMI	Community Connections, Inc.	
Overall	Jan 1 thru Mar 31, 2013	To Date
Total Projected Budget from All Sources	N/A	\$368,697.00
Total Budget	\$0.00	\$368,697.00
Total Obligated	\$0.00	\$368,697.00
Total Funds Drawdown	\$228,209.97	\$351,040.61
Program Funds Drawdown	\$228,209.97	\$351,040.61
Program Income Drawdown	\$0.00	\$0.00
Program Income Received	\$0.00	\$0.00
Total Funds Expended	\$228,209.97	\$351,040.61
Community Connections, Inc.	\$228,209.97	\$351,040.61
Match Contributed	\$0.00	\$0.00

### **Activity Description:**

The activity involves the acquisition, demolition of blighted structures and new construction of one multifamily property containing 8 units. Three of the units are targeted to households at or below 50% AMI (Activity No. 1040-00-4-L) and 5 units are targeted to households at or below 80% AMI (Activity No. 1040-00-4).

#### **Location Description:**

TBD, East 2nd Street and Adams Street, Winner (Tripp County), SD

#### **Activity Progress Narrative:**

Construction is well underway.

### **Accomplishments Performance Measures**

No Accomplishments Performance Measures found.

### **Beneficiaries Performance Measures**

No Beneficiaries Performance Measures found.



No Activity Locations found.

# **Other Funding Sources Budgeted - Detail**

Other Funding Sources	Amount
HOME	\$186,375.00
Personal Funds	\$27,612.00
Total Other Funding Sources	\$0.00



Activitiy Category:	Activity Status:	
Construction of new housing	Under Way	
Project Number:	Project Title:	
4	Redevelopment/Reconstruction	
Projected Start Date:	Projected End Date:	
09/13/2012	02/13/2013	
Benefit Type: Direct ( HouseHold )	Completed Activity Actual I	End Date:
National Objective:	Responsible Organization:	
NSP Only - LH - 25% Set-Aside	Community Connections, Inc.	
Overall	Jan 1 thru Mar 31, 2013	To Date
Overall Total Projected Budget from All Sources	<b>Jan 1 thru Mar 31, 2013</b> N/A	<b>To Date</b> \$221,218.00
Total Projected Budget from All Sources	N/A	\$221,218.00
Total Projected Budget from All Sources Total Budget	N/A \$0.00	\$221,218.00 \$221,218.00
Total Projected Budget from All Sources Total Budget Total Obligated	N/A \$0.00 \$0.00	\$221,218.00 \$221,218.00 \$221,218.00
Total Projected Budget from All Sources Total Budget Total Obligated Total Funds Drawdown	N/A \$0.00 \$0.00 \$136,926.00	\$221,218.00 \$221,218.00 \$221,218.00 \$221,218.00 \$210,624.39
Total Projected Budget from All Sources Total Budget Total Obligated Total Funds Drawdown Program Funds Drawdown	N/A \$0.00 \$0.00 \$136,926.00 \$136,926.00	\$221,218.00 \$221,218.00 \$221,218.00 \$210,624.39 \$210,624.39
Total Projected Budget from All Sources Total Budget Total Obligated Total Funds Drawdown Program Funds Drawdown Program Income Drawdown	N/A \$0.00 \$136,926.00 \$136,926.00 \$0.00	\$221,218.00 \$221,218.00 \$221,218.00 \$210,624.39 \$210,624.39 \$0.00
Total Projected Budget from All Sources Total Budget Total Obligated Total Funds Drawdown Program Funds Drawdown Program Income Drawdown Program Income Received	N/A \$0.00 \$0.00 \$136,926.00 \$136,926.00 \$0.00 \$0.00	\$221,218.00 \$221,218.00 \$221,218.00 \$210,624.39 \$210,624.39 \$0.00 \$0.00

### **Activity Description:**

The activity involves the acquisition, demolition of blighted structures and new construction of one multifamily property containing 8 units. Three of the units are targeted to households at or below 50% AMI (Activity No. 1040-00-4-L) and 5 units are targeted to households at or below 80% AMI (Activity No. 1040-00-4).

### **Location Description:**

TBD, East 2nd Street and Adams Street, Winner (Tripp County), SD

#### **Activity Progress Narrative:**

Construction is well underway.

### **Accomplishments Performance Measures**

No Accomplishments Performance Measures found.

### **Beneficiaries Performance Measures**

No Beneficiaries Performance Measures found.



No Activity Locations found.

# **Other Funding Sources Budgeted - Detail**

Other Funding Sources	Amount
HOME	\$111,825.00
Personal Funds	\$16,566.00
Total Other Funding Sources	\$0.00



1041-00-4 Woodland Place - Yankton

Activitiy Category:	Activity Status:	
Construction of new housing	Under Way	
Project Number:	Project Title:	
4	Redevelopment/Reconstruction	
Projected Start Date:	Projected End Date:	
09/13/2012	02/13/2013	
Benefit Type: Direct ( HouseHold )	Completed Activity Actual E	ind Date:
National Objective:	Responsible Organization:	
NSP Only - LMMI	Ability Building Services, Inc.	
Overall	Jan 1 thru Mar 31, 2013	To Date
Overall Total Projected Budget from All Sources	<b>Jan 1 thru Mar 31, 2013</b> N/A	<b>To Date</b> \$274,757.00
- · · · · · ·		
Total Projected Budget from All Sources	N/A	\$274,757.00
Total Projected Budget from All Sources Total Budget	N/A \$0.00	\$274,757.00 \$274,757.00
Total Projected Budget from All Sources Total Budget Total Obligated	N/A \$0.00 \$0.00	\$274,757.00 \$274,757.00 \$274,757.00
Total Projected Budget from All Sources Total Budget Total Obligated Total Funds Drawdown	N/A \$0.00 \$0.00 \$114,229.25	\$274,757.00 \$274,757.00 \$274,757.00 \$262,562.95
Total Projected Budget from All Sources Total Budget Total Obligated Total Funds Drawdown Program Funds Drawdown	N/A \$0.00 \$0.00 \$114,229.25 \$114,229.25	\$274,757.00 \$274,757.00 \$274,757.00 \$262,562.95 \$262,562.95
Total Projected Budget from All Sources Total Budget Total Obligated Total Funds Drawdown Program Funds Drawdown Program Income Drawdown	N/A \$0.00 \$114,229.25 \$114,229.25 \$0.00	\$274,757.00 \$274,757.00 \$262,562.95 \$262,562.95 \$0.00
Total Projected Budget from All Sources Total Budget Total Obligated Total Funds Drawdown Program Funds Drawdown Program Income Drawdown Program Income Received	N/A \$0.00 \$0.00 \$114,229.25 \$114,229.25 \$0.00 \$0.00	\$274,757.00 \$274,757.00 \$262,562.95 \$262,562.95 \$0.00 \$0.00

### **Activity Description:**

The activity involves the acquisition and new construction of one multifamily property containing 6 units. Two of the units are targeted to households at or below 50% AMI (Activity No. 1041-00-4-L) and 4 units are targeted to households at or below 80% AMI (Activity No. 1041-00-4).

### **Location Description:**

2001 Locust Street, Yankton (Yankton County)

### **Activity Progress Narrative:**

Construction is well underway.

## **Accomplishments Performance Measures**

No Accomplishments Performance Measures found.

### **Beneficiaries Performance Measures**

No Beneficiaries Performance Measures found.



No Activity Locations found.

# **Other Funding Sources Budgeted - Detail**

Other Funding Sources	Amount
HOME	\$89,981.00
Personal Funds	\$38,350.00
Total Other Funding Sources	\$0.00



1041-00-4-L Woodland Place - Yankton (50%)

Activitiy Category:	Activity Status:	
Construction of new housing	Under Way	
Project Number:	Project Title:	
4	Redevelopment/Reconstruction	
Projected Start Date:	Projected End Date:	
09/13/2012	02/13/2013	
Benefit Type: Direct ( HouseHold )	Completed Activity Actual Er	nd Date:
National Objective:	Responsible Organization:	
NSP Only - LH - 25% Set-Aside	Ability Building Services, Inc.	
Overall	Jan 1 thru Mar 31, 2013	To Date
Total Projected Budget from All Sources	N/A	\$135,328.00
Total Budget	\$0.00	\$135,328.00
Total Obligated	\$0.00	\$135,328.00
Total Funds Drawdown	\$56,262.17	\$129,322.05
Program Funds Drawdown	\$56,262.17	\$129,322.05
Program Income Drawdown	\$0.00	\$0.00
Program Income Received	\$0.00	\$0.00
Total Funds Expended	\$56,262.17	\$129,322.05
Ability Building Services, Inc.	\$56,262.17	\$129,322.05
Match Contributed	\$0.00	\$0.00

### **Activity Description:**

The activity involves the acquisition and new construction of one multifamily property containing 6 units. Two of the units are targeted to households at or below 50% AMI (Activity No. 1041-00-4-L) and 4 units are targeted to households at or below 80% AMI (Activity No. 1041-00-4).

### **Location Description:**

2001 Locust Street, Yankton (Yankton County)

#### **Activity Progress Narrative:**

Construction is well underway.

### **Accomplishments Performance Measures**

No Accomplishments Performance Measures found.

### **Beneficiaries Performance Measures**

No Beneficiaries Performance Measures found.



No Activity Locations found.

# **Other Funding Sources Budgeted - Detail**

Other Funding Sources	Amount
HOME	\$44,319.00
Personal Funds	\$18,889.00
Total Other Funding Sources	\$0.00



