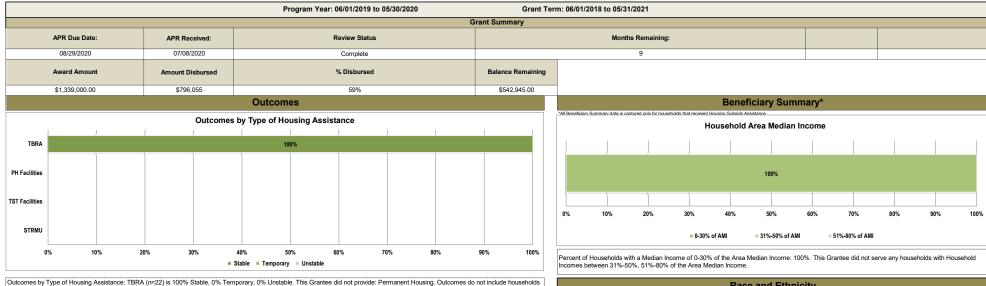
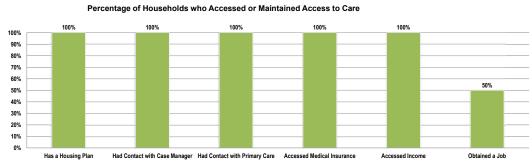
HOPWA Performance Profile - Competitive Grantee: AIDS Interfaith Residential Services, Inc. MDH170018







n= 22 number of households that received HOPWA Housing Subsidy Assistance and/or HOPWA Case Management

Access to Care and Support: Percent of Households who have a Housing Plan: 100%; Percent of Households who have had Contact with a Case Manager: 100%; Percent of Households who have had Contact with a Primary Care Provider: 100%; Percent of Households who Accessed or Maintained Medical Insurance: 100%; Percent of Households who Accessed or Maintained Income: 100%; Percent of Households who Obtained a Job: 50%.

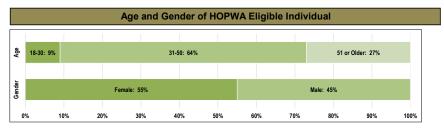
	HOPWA Contribution toward Ending Homelessness					
	Number of ALL new individuals placed in housing	# of homeless individuals newly placed in housing	% of homeless individuals newly placed into housing	Of the 00 homeless individuals newly placed in housing:		
				% who were veterans	% who were chronically homeless	
•	1	0	0%	N/A	N/A	

*(Households reported with Prior Living Situations: "Place not meant for human habitation," 'Emergency shelter', and 'Transitional housing for homeless persons' as reported in the CAPER/APR)

Households in Permanent Housing				
Households Continuing in Permanent Housing at the End of the Operating Year	22	% of Households Served:	100%	

Race and Ethnicity					
	Percentage HOPWA Eligible Individuals	Percentage Other Members of the Household			
American Indian/Alaskan Native	0.00%	0.00%			
Asian	4.55%	2.50%			
Black/ African American	13.64%	27.50%			
Native Hawaiian/Other Pacific Islander	0.00%	0.00%			
White	81.82%	70.00%			
American Indian/Alaskan Native & White	0.00%	0.00%			
Asian & White	0.00%	0.00%			
Black/African American & White	0.00%	0.00%			
American Indian/Alaskan Native & Black/African- American	0.00%	0.00%			
Other Multi -Racial	0.00%	0.00%			





Age of HOPWA Eligible Individuals: 18-30: 9%; 31-50: 64%; 51 or Older: 27%. This Grantee did not serve any HOPWA Eligible Individuals age Younger than 18. Gender of HOPWA Eligible Individuals: Female: 55%; Male: 45%. This Grantee did not serve any HOPWA Eligible Individuals who are Transgender.

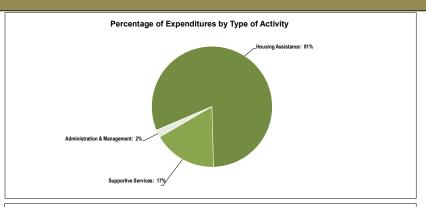
Number of Dependents under Age of 18 Residing with the HOPWA Eligible Individual

Note Part		Outputs:						
Trout Absent Plant Assistance	Type of Activity		Expenditures	Percentage of Total Ex	penditures	Per Unit Cost		
Novamboda in permanent housing facilities that recover generally passed and service during the facilities that recover generally passed and service during the facilities flowed on the facilities developed with applied finds, and placed in service during the general flowers of the facilities of the f	Housing Assistance							
Total Nacednote and expenditures Permanent flooring Total Nacednote and expenditures South Firm Firenational flooring Total 2 \$500.00 \$150.00	Tenant-based Rental Assistance	22	\$559,586.00			\$25,435.7		
Tetal Nouseholds and superdistrues Permanent Nouseholds a	Households in permanent housing facilities that receive operating subsidies/leased units	0	\$0.00			\$0.0		
Permanent Housing Purchased Services Society Se	with capital funds, and placed in service during the	0	\$0.00			\$0.0		
Note the fact of the state of t		22	\$559,586.00	100% of households served with HOPWA Housing Subsidy	100% of overall HOPWA Housing Subsidy Assistance Expenditures	\$25,435.7		
Households in the transforcial potential process of the control of	Short Term Rent, Mortgage and Utility Assistance	0	\$0.00			\$0.0		
retail placed into such placed in service during the operating year operating year operating year of the substitution and apparentiational Households and apparentiational Households and apparentiational Households (heart retained from the substitution of the substit	Households in transitional/short-term facilities that receive operating subsidies	0	\$0.00			\$0.0		
Short-Term Transitional Housing Placement Services 0 \$0.00	with capital funds, and placed in service during the	0	\$0.00			\$0.0		
Adjustment for Household that received more than one opposed (dentify units of housing plannes) Total 0 \$50.00 \$0		0	\$0.00			\$0.0		
yppo of Notariang Subsidy Assistance Total 22 \$559,588.00 81% \$35.4 Housing Development Facility-Based units being developed with capital funding but not yet opened (dentify units of housing planned) Total 0 \$50.00 Supportive Services Supportive Services Supportive Services provided by project approximation and supportive provided supportive and so delivered HOPWA housing subsidy assistance Supportive Services provided by project approximation provided supportive and so delivered HOPWA housing subsidy assistance Supportive Services provided by project approximation for Household that received Supportive and so delivered HOPWA housing information Services Housing Information Services Housing Information Services Total 2 \$125,342.00 17% Housing Information Services For total 0 \$50.00 0 \$17% Housing Information Services For total 0 \$50.00 0 \$	Permanent Housing Placement Services	0	\$0.00			\$0.0		
Housing Development Facility-Based units being developed with capital funding but not yet opened (identify units of housing planned) Total 0 \$0.00 Supportive Services Supportive Services provided by project approach that also delivered HOPWA housing subsisty assistance Supportive Services provided by project approach that also delivered HOPWA housing subsisty assistance Supportive Services provided by project approach with the project supportive of the project supportive full of the project supportive full of the project supportive services provided by project approach subscripted that only provided supportive of the project supportive full of the project supportive services from both types of Project Sponsors Total 22 \$125,342.00 177% Housing Information Services Housing Information Services 10 \$0.00 1	Adjustment for Household that received more than one type of Housing Subsidy Assistance	0						
Facility-Based units being developed with capital funding but not yet opened (identify units of housing planned) Total 0 \$50.00 9% Supportive Services Supportive Services provided by project approximation of the proj	Total	22	\$559,586.00		81%	\$25,435.7		
Supportive Services Supportive Services Provided by project apportive Services provided by project Supportive Services provided supportive Services provided by project Supportive Services provided by project Supportive Services provided supportive Services Supportive Services Provided Supportive Services	Facility-Based units being developed with capital funding	0	\$0.00					
Supportive Services Supportive Services provided by project sponsors subrecipient that also delivered HOPWA 22 \$125,342.00 \$1		0	\$0.00		0%			
sponsors/subrecipient that also delivered HOPWA housing subside assistance Supportive Services provided by project sponsors/subrecipient that also delivered HOPWA housing subside systematics of the subside supportive services provided by project sponsors/subrecipient that only provided supportive services of the subside supportive services from both types of Project Sponsors or Total 22 \$125,342.00 17% Housing Information Services Housing Information Services Housing Information Services Total 0 \$0.00 0 0% Administration and Management Services Resource Identification to establish, coordinate and develop housing assistance resources Technical Assistance \$0.00 0 0 0 0 0 0 0 0 0 0 0 0 0 0 0 0 0			,,,,,					
sponsors/subrecipient that only provided supportive services services from both types of Project Sponsors Total 22 \$125,342.00 17% Housing Information Services Housing Information Services Housing Information Services Total 0 \$0.00 0 0 0 0 0 0 0 0 0 0 0 0 0 0 0 0	sponsors/subrecipient that also delivered HOPWA	22	\$125,342.00					
Services from both types of Project Sponsors Value	sponsors/subrecipient that only provided supportive	0	\$0.00					
Housing Information Services	Adjustment for Household that received Supportive Services from both types of Project Sponsors	0						
Total 0 \$0.00 0%		22	\$125,342.00		17%			
Total 0 \$9.00 0%	Housing Information Services	0	\$0.00					
Resource Identification to establish, coordinate and develop housing assistance resources \$0.00		0	\$0.00		0%			
develop housing assistance resources \$0.00	Administration and Management Services							
Sennical Assistance								
S0.00 Screen Screen S0.00 Screen Screen S0.00 Screen Screen S0.00 Screen Screen Screen S0.00 Screen Scr	Technical Assistance							
S20,051.00 S20	Program Outcomes/Evaluation		\$0.00					
Strainer Administration \$0.00	Other Activity		\$0.00					
Total \$20,051.00 2% Total Expenditures \$704,979.00	Grantee Administration		\$20,051.00					
Total Expenditures \$704,979.00								
	Total		\$20,051.00		2%			
Leveraged Funds	Total Expenditures		\$704,979.00					
			Leveraged Funds					

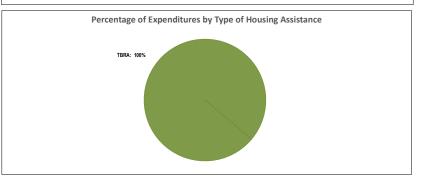
For every dollar spent on the HOPWA program, this grantee leveraged

\$0.56

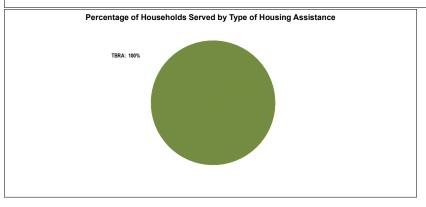
Total Leveraged Funds \$397,888.00



Expenditures by type of Activity: Housing Assistance: 81%; Supportive Services: 17%; Administration & Management: 2%. Programs not Provided: Housing Developmen Housing Information.



Expenditures by type of Housing Assistance: Tenant-based Rental Assistance (TBRA): 100%. Programs not Provided: Permanent housing facilities that receive operating subsidisel/leased units (PH): Permanent housing facilities developed with capital funds, and placed in service during the operating year (PH Dey): Short Term Rent, Mortgage and Utility Assistance (STRMU): Transitional/short-term facilities that receive operating subsidies/leased units (TST); Transitional/short-term facilities developed with capital funds, and placed in service during the operating year (TST Dey): Permanent Housing Placement Services (PHP).



Households Served by type of Housing Assistance: Tenant-based Rental Assistance (TBRA): 100%. Programs not Provided: Permanent housing facilities that receive operating substidies/leased units (PH), Permanent housing facilities developed with capital funds, and placed in service during the operating year (PH Dev); Short Term Rent, Mortgage and Utility Assistance (STRMU); Transitional/short-term facilities that receive operating subsidies/leased units (TST); Transitional/short-term facilities developed with capital funds, and placed in service during the operating year (TST Dev); Permanent Housing Placement Services (PHP).