— HOME Investment Partnerships (HOME) Program **Program Progress Dashboard**



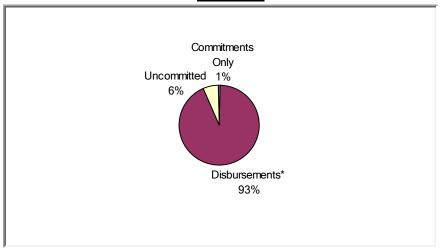
PJ Since: 1992

Cumulative as of 9/30/2019

Participating Jurisdiction (PJ): Eugene Consortium, OR

(1) Status of Funds

Total HOME Allocations Received: \$35,321,426



[&]quot;Disbursements" include previously committed funds.

(2) Unit Production - Completions

Last Quarter (July 1 - September 30, 2019) Cumulative Since: 1992 Net Increase: 0 Total: 1,635

No net increase in reported units.

New Tenant-Based Rental Assistance (TBRA): 0 Households

Rental

43%

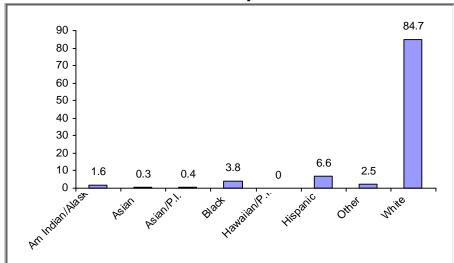
Homeowner Rehab 2%

Tenant-Based Rental Assistance (TBRA) Total: 120 Households

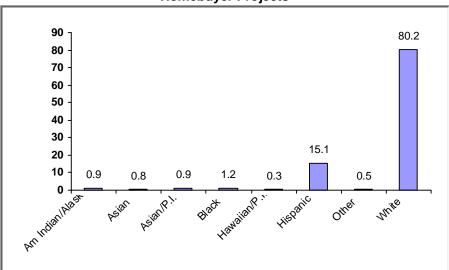
Homebuyer 55%

(3) Production Detail Racial/Ethnic Breakout

Rental Projects



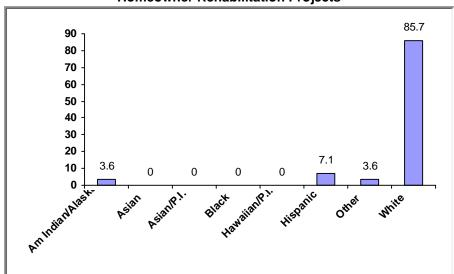
Homebuyer Projects



Avg. Total Dev. Cost (TDC)* Per Unit: \$134,367

Avg. Total Dev. Cost (TDC)* Per Unit: \$124,823

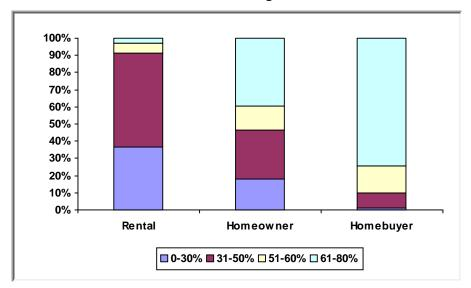
Homeowner Rehabilitation Projects



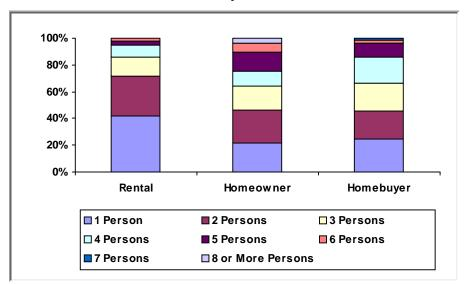
Avg. Total Dev. Cost (TDC)* Per Unit: \$21,517



b. Income Range Breakout



c. Family/Size Breakout



d. Household Type Breakout

