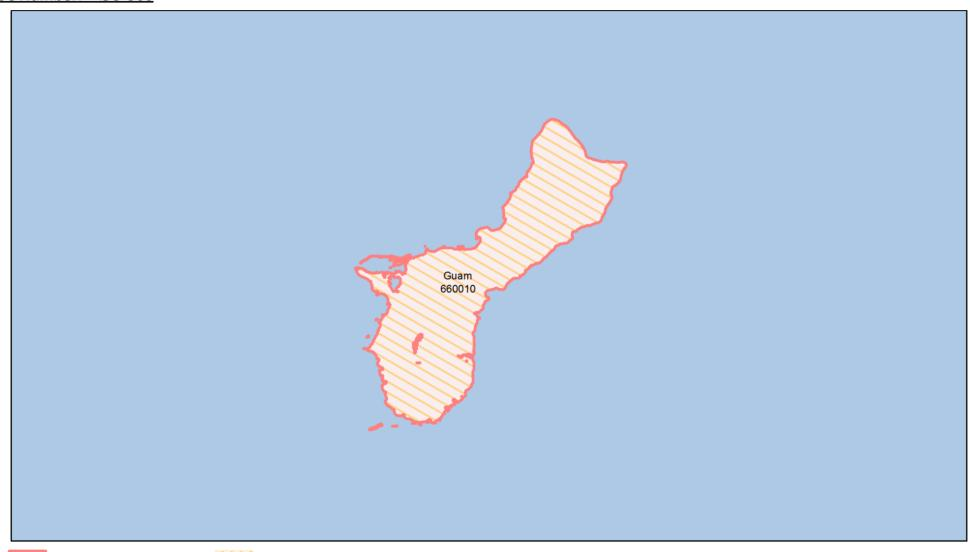


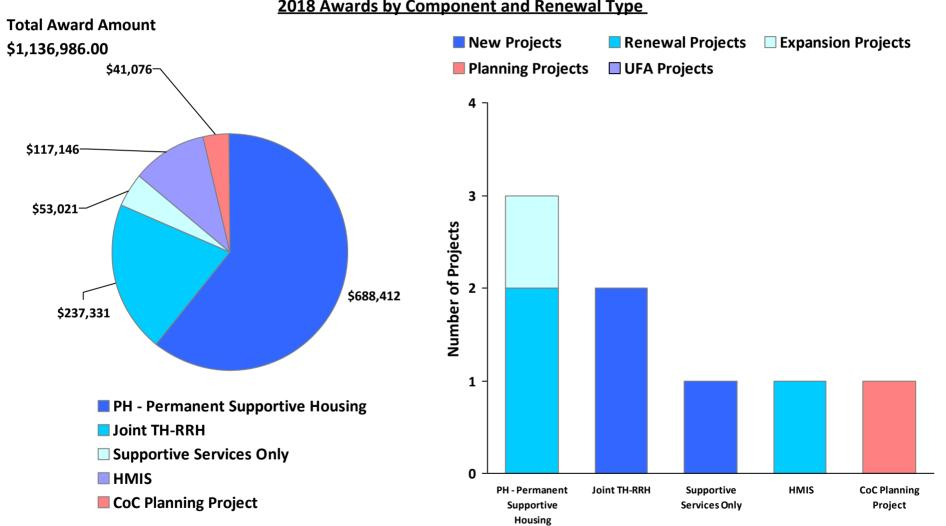
CoC Name: Guam CoC
CoC Number: GU-500





CoC Name: Guam CoC CoC Number: GU-500

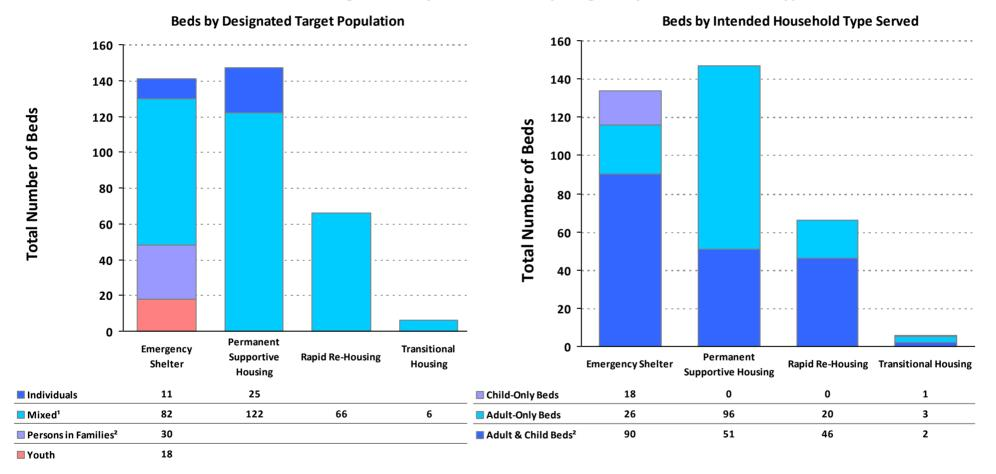
2018 Awards by Component and Renewal Type





CoC Number: GU-500

2018 Housing Inventory Summarized by Target Population and Bed Type



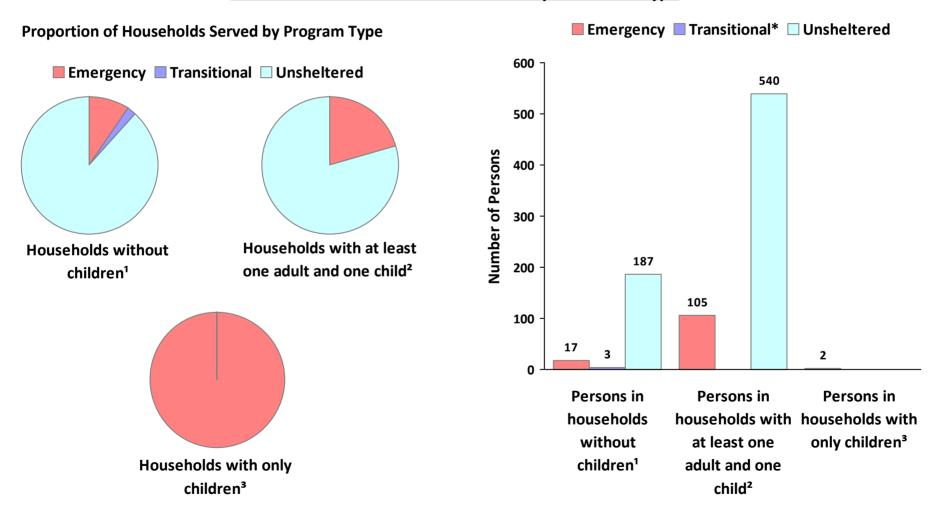
¹Mixed beds may serve any target population.

²Persons in Families and Adult & Child Beds refer to beds for households with one adult (age 18 or older) and at least one child (under the age of 18).



CoC Number: GU-500

2018 Point in Time Count Summarized by Household Type



^{*} Safe Haven programs are included in the Transitional Housing category.

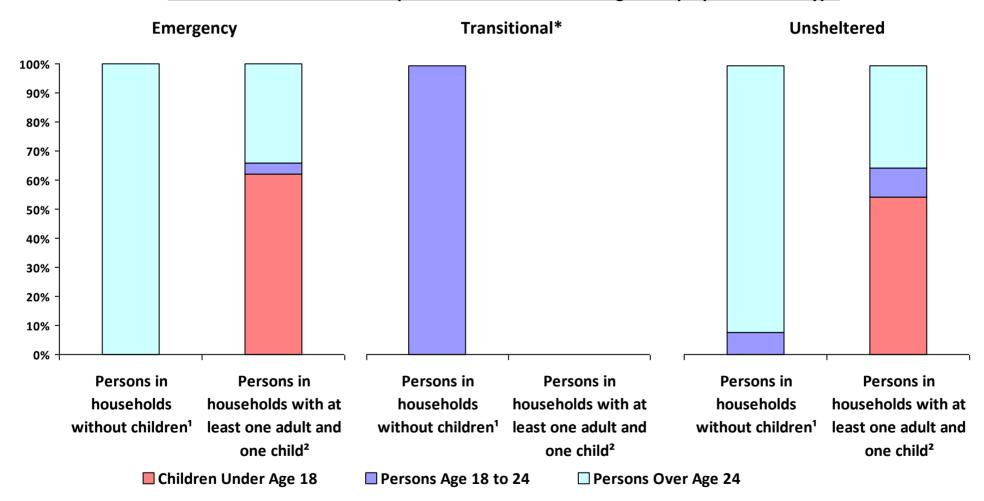
¹This category includes single adults, adult couples with no children, and groups of adults. ²This category includes households with one adult and at least one child under age 18.

³This category includes persons under age 18, including children in one-child households, adolescent parents and their children, adolescent siblings, or other household configurations composed only of children.



CoC Number: GU-500

2018 Point-In-Time Count Proportion of Persons in each Age Group by Household Type



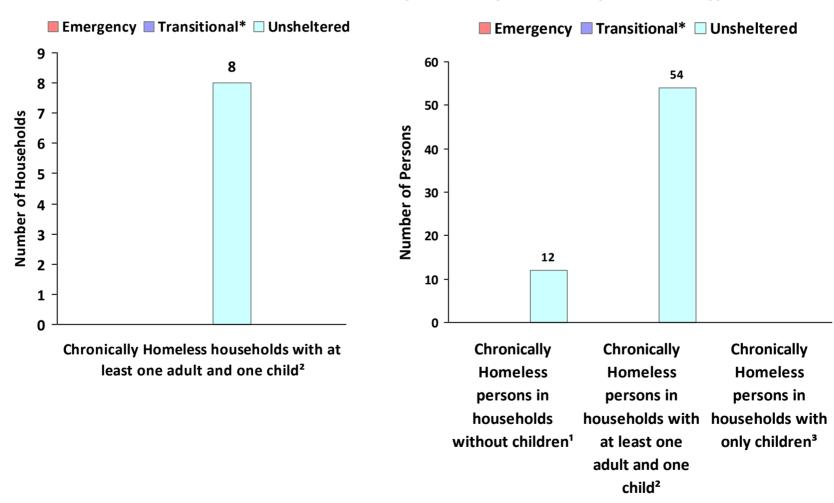
^{*} Safe Haven programs are included in the Transitional Housing category.

¹This category includes single adults, adult couples with no children, and groups of adults. ²This category includes households with one adult and at least one child under age 18.



CoC Name: Guam CoC
CoC Number: GU-500

2018 Point in Time Count Summarized by Chronically Homeless by Household Type



^{*} Safe Haven programs are included in the Transitional Housing category.

¹This category includes single adults, adult couples with no children, and groups of adults. ²This category includes households with one adult and at least one child under age 18.

This category includes persons under age 18, including children in one-child households, adolescent parents and their children, adolescent siblings, or other household configurations composed only of children.



CoC Number: GU-500

2018 Point in Time Count Summarized by Sub-Population

