# U.S. Department of Transportation

**Rural Gateway Call** September 3, 2015



# **Presenters and Overview**

- Beyond Traffic and Ladders of Opportunity
  - Vinn White (OST) Senior Advisor for Transportation Policy
- Planning Transportation in Rural America
  - Fred Bowers (FHWA) Community Planner
- Overview of FTA's Section 5311 Program
  - Marianne Stock (FTA) Rural Program Manager
  - Mary Leary (FTA) Chief, Rural and Targeted Programs
- Child Passenger Safety Seat Inspection Locations
  - Susan Kirinich (NHTSA) Highway Safety Specialist
  - Carole Guzzetta (NHTSA) Highway Safety Specialist

# **Beyond Traffic**

#### **Population Increase**

2015: 320 million people 2045: 390 million people

In 30 years our population is expected to grow by about

### **70** million

populations of

ТΧ

#### Bumper-to-Bumper

On average, we spend

#### 40 0 hours

NY

stuck in traffic each year

billion

The annual financial cost of congestion is

#### Older Americans – Redefining Longevity

By 2045, the number of Americans over age 65 will increase by

#### 77%

#### About one-third of people over 65 have a disability

that limits mobility. Their access to critical services will be more important than ever.

#### Millennials — Shaped by Technology

There are **73 million Millennials** aged 18 to 34. They are the first to have access to the internet during their formative years and will be an important engine of our future economy.

Millennials are driving less. By the end of the 2000s, they drove over **20% fewer** miles than at the start of the decade.

#### Income Inequality

10% of the population takes home **one-third** of our national income.

Transportation is the **second-largest** expense for U.S. households.



#### Megaregions and Shifts

**11** megaregions are linked by transportation, economics, and other factors.

They represent over **75%** of our population and employment.

In 2014, **365,000** people moved to the South—up **25%** from 2013—and moves to the West doubled.

# Ladders of Opportunity

- Work
- Connect
- Revitalize

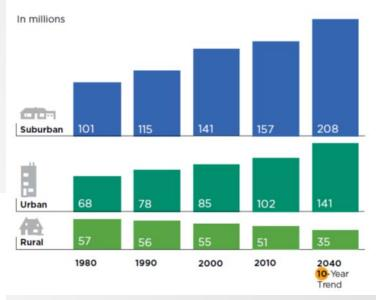
#### **Income Inequality**

**10%** of the population takes home **one-third** of our national income.

Transportation is the **second-largest** expense for U.S. households.

(\* T)

U.S. Population: Urban, Suburban, and Rural



# **Contact Information**

• Vinn White: vinn.white@dot.gov

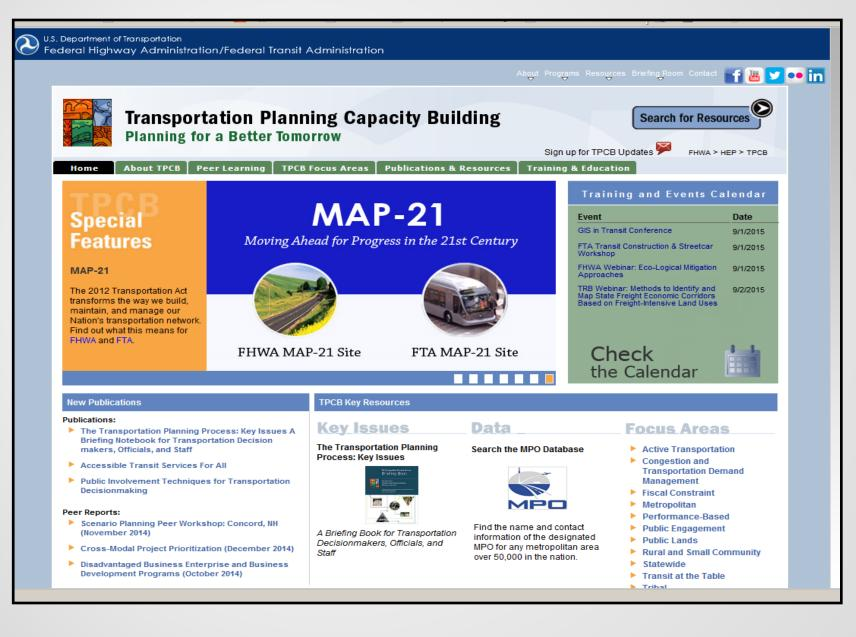


# Planning Transportation in Rural America

#### Fred Bowers – Community Planner



# FHWA Capacity Building Program



# FHWA Office of Planning's Research Efforts

#### STATEWIDE TRANSPORTATION PLANNING FOR HEALTHY COMMUNITIES



April 2014



Vc¦pe

Prepared for: U.S. Department of Transportation Office of Planning, Environment, and Realty Federal Highway Administration

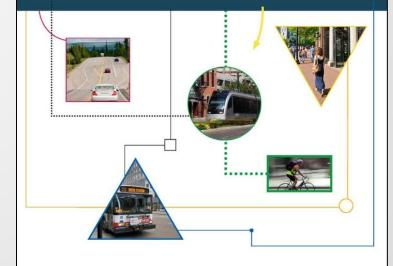
Prepared by: U.S. Department of Transportation John A. Volpe National Transportation Systems Center

#### The Transportation Planning Process Briefing Book



Key Issues for Transportation Decisionmakers, Officials, and Staff

A Publication of the Transportation Planning Capacity Building Program Federal Highway Administration Federal Transit Administration



# Other FHWA Programs of Interest

- FHWA Rural road safety
- FHWA EDC-3 Regional Models of Cooperation
- Ladders of Opportunity
- FHWA SHRP-2



SHRP2

EGIC HIGHWAY RESEARCH PROGRAM



# **Contact Information**

- Fred Bowers, FHWA Office of Planning
- 202-366-2374
- <u>frederick.bowers@dot.gov</u>

#### Useful Links:

- FHWA Office of Planning Capacity Building <a href="https://planning.dot.gov/">https://planning.dot.gov/</a>
- FHWA Capacity Building Rural website <a href="https://planning.dot.gov/focus\_rural.asp">https://planning.dot.gov/focus\_rural.asp</a>
- FHWA Rural Safety <u>http://safety.fhwa.dot.gov/local\_rural/</u>
- **Rural Livability Videos** The videos examine the six livability principles developed by the Partnership for Sustainable Communities from the perspective of local, rural, and regional agencies.
- http://www.fhwa.dot.gov/livability/videos/
- •
- How Can Rural Communities Use CSS to Enhance Livability?
- <u>http://contextsensitivesolutions.org/content/topics/rural-livability/</u>
- •
- Federal Lands Livability Initiative The initiative assess trends in livability associated with federal public lands and their surrounding gateway communities. This initiative includes a mix of public lands, refuges, forests and parks from a geographic and demographic cross section of the country.
- <u>http://www.conservationfund.org/what-we-do/conservation-leadership-network/our-services/federal-lands-livability-initiative</u>

# Transit to Meet the Needs of Rural Americans

**Overview of FTA's Section 5311 Program** 

Marianne Stock Rural Program Manager

# **Trends in Rural Transit**

- Sustainability partnership built greater awareness of the intersection between quality of life, housing, transportation and the environment
- Public transportation provides over 154 million trips per year within 1300 rural and small urban communities
- 75 million Americans live in rural communities
- Primary trip purposes for rural transit users:
  - Work and work related activities: 29 %
  - School/church: 20%
  - Vacation and other social/recreational: 17%
  - Medical/dental: 7%

# Outline

- Section 5311 Rural Program
- Section 5310 Enhanced Mobility for Seniors and People with Disabilities
- FTA's Technical Assistance Centers
- FTA's Rides to Wellness Initiative
- Questions

# Rural Transit Program Purpose

- Section 5311: Provides funding to States for the purpose of supporting public transportation in rural areas including funding for Tribal, Appalachian region, Intercity Bus and technical assistance programs and services.
- Section 5311(f): Provides funding to carry out a program to develop and support intercity bus transportation.

# **Eligible Recipients**

- States, Indian tribes
- Subrecipients: State or local government authorities, nonprofit organizations, operators of public transportation or intercity bus service

# **Eligible Activities**

- Planning transit services
- Capital equipment for use in transit service
- Operation of transit service
- Transportation service designed to transport eligible low-income individuals to and from jobs and employment-related activities
- Projects that support the connection between rural areas and the intercity bus transportation network

# Enhanced Mobility of Seniors and Individuals with Disabilities

Section 5310 Program Purpose: Enhance mobility for seniors and persons with disabilities by providing funds for programs to serve the special needs of transit-dependent populations beyond traditional public transportation services and Americans with Disabilities Act (ADA) complementary paratransit services.



# Technical Assistance Cooperative Agreements

- <u>National RTAP</u> grant partner Neponset Valley Transportation Management Association
- <u>National Center for Mobility Management</u> – grant partners Easter Seals, Inc., APTA, CTAA
- New Center: <u>National Aging and Disability</u> <u>Transportation Center</u> – grant partners Easter Seals, Inc. and n4a





# FTA TA Center Key Functions

Training	<ul> <li>Webinars &amp; Online Courses</li> <li>In-Person Trainings</li> </ul>
TA/I&R	<ul><li>Quick, or In-depth Assistance</li><li>Peer Networking</li></ul>
Outreach	<ul><li>Information Sharing</li><li>Best Practice Dissemination</li></ul>
Local Grants*	<ul><li>Building Connections</li><li>Supporting Innovation</li></ul>

\*When funding permits

# **Technical Assistance Program**



http://www.nationalrtap.org/

- The National Rural Transit Assistance Program provides training and technical assistance
- RTAP resources include web apps, toolkits, training programs, webinars, and best practices, and peer-topeer contact

# Healthcare Costs and Chronic Conditions

- 84% healthcare spending in 2006 for only 50% of population
- Total cost of chronic conditions = <u>\$2.1T</u>
- Screening for chronic conditions can make a difference and the Affordable Care Act mandates 15 different ones
- AARP recent report noted one study showing that 3.6M Americans miss at least one medical trip for lack of transportation

# Rides to Wellness Initiative Vision & Impact

Through rides people and community health thrive

- Improve healthcare access including access for disadvantaged individuals
- Reduce healthcare costs
- Leverage public transportation assets

## **Rides to Wellness** Next Steps





Build new relationships and resources that facilitate collaboration between health and transportation stakeholders to drive access to health through access to a ride

Improve coordination of Federal resources



Harness the power, perspective and expertise in the research community around Rides to Wellness

## **Rural Public Transit Success Story**

- Roaring Fork Transportation Authority, Lakewood CO
  - Began in 1983 in the City of Aspen and Pitkin County.
  - Using approximately \$1 million in Section 5311 funding and a fleet of 127 transit vehicles, the system provides Ladders of Opportunity for individuals and supports the economic growth of the region.
  - Service extends over a 70-mile corridor, enabling lowincome workers to live in affordable housing and access jobs in the high-growth City of Aspen.

# **Contact Information**

Marianne Stock Section 5311 Program Manager Federal Transit Administration <u>Marianne.stock@dot.gov</u> 202-366-2677